# West Midlands Combined Authority Air Quality Framework – Framework Implementation Plan (2023 – 2025)

September 2023 (Version 1)





LEFT BLANK FOR PARTNER LOGOS – In the brand guidance there is a example page for this sort of thing – will need space for WMCA (probably WMCA/Greener together or WMCA/TfWM) and probably 10 other logos beneath it – they are not 'funding partners' as the guidance, but just partners.







Foreword from Councillor John Cotton, Leader of Birmingham City Council and Chair of the West Midlands Combined Authority Environment & Energy Board



## **Executive Summary**

This first Framework Implementation Plan has been developed to summarise priority measures from WMCA's Air Quality Framework that will be progressed/delivered between 2024 and 2026. The implementation of these priority measures will see progress towards WMCA's vision:

"The West Midlands will have air quality that is safe for all people, no matter where you live in the region, resulting in significantly improved public health and environmental outcomes."

These priority measures have been identified and narrowed down (from the full list of 143 measures identified within the Air Quality Framework) through engagement and consultation with relevant partners, charities, and organisations. This engagement included a wide consultation event which sought the views of attendees regarding the options/measures that should be the focus of activities over the next two years. At the end of this, there will be a further Framework Implementation Plan developed.

The options have been categorised into the following work packages:

- Monitoring and digital engagement;
- Air quality communications;
- Schools engagement;
- General air quality engagement and behaviour change (including dedicated measures for domestic combustion);
- Net zero and retrofitting;
- Planning and air quality assessment;
- Natural Environment; and
- Research.

In addition, there are standalone measures that do not fit into the above work packages at this stage. The prioritised measures/work packages target improvements in both nitrogen dioxide and particulate matter and look beyond road transport emissions. This reflects the shifting focus for protection of future health in relation to particulate matter and associated effects from both road transport and other sources. Notably, WM-Air researchers estimate that annually in the West Midlands, up to 2300 early deaths are attributable to long term PM<sub>2.5</sub> exposure.

The implementation of the priority measures will not replace, but compliment, the existing activity that is being delivered by both Transport for West Midlands (TfWM) and the region's local authorities to support improvements in air quality.

Whilst this document has been produced by the WMCA, working with its constituent local authorities, the Framework will need a collaborative approach to enable delivery. This will include local and regional government, but also the commitment of local businesses and communities. The Framework will also need financial investment in order to implement, and then sustain, some of the measures identified. As air pollution is both produced and experienced locally and regionally, any emissions reduction (by industry, transport, and housing) as a result of the implementation of the Framework will have immediate local and regional benefits.

We have begun our path to delivery through a DEFRA-funded air quality grant and look to continue working with our regional partners, local businesses and communities as the Framework is delivered.

# Contents

1. I	ntrodu	ction: Purpose and Scope of the Plan	7
		lity, Policy, and Regional Summary	
2	2.1	Pollutants of Concern	9
2	2.2	National Legislation, Policy, and Targets	9
2	2.3	Impacts, Sources and Regional Picture	10
3. F	ramev	vork Overview	14
4. V	۷ider ۱	Vest Midlands Strategic Approach	15
5. 0	Dur prid	orities 2023 – 2025	16
6. E	Deliver	and Ways of working	27
7. 0	Sovern	ance and financing	28
8. F	low yo	u can get involved	29
		25	
	App	endix A – Glossary	30
	Арр	endix B – Proposed Government Priorities and Actions	32
	Ann	endix C – Framework Contributors and Consultees	34

## 1. Introduction: Purpose and Scope of the Plan

## The Air Quality Framework and need for a Framework Implementation Plan

The West Midlands Combined Authority (WMCA) has developed an Air Quality Framework (available here: weblink will be inserted when a fully designed version of the Framework is available). This comprehensive document comprises a list of 143 potential 'options' that could be enacted to address poor air quality and inequality of exposure. The options vary in terms of their likely impact, timescale for implementation and cost but focus on measures that can be implemented at a regional level. The Air Quality Framework recognises the role and responsibility of the Wed Midlands constituent¹ and non-constituent local authorities² on local air quality management (LAQM) and seeks to support and amplify their efforts through the provision of a strategic framework for the region. This directly aligns with the Environment Act 2021 which suggests that more regional co-operation should be undertaken.

Given the scale of the task, this Framework Implementation Plan has been developed alongside the main Framework document to provide focus for work packages and measures to be prioritised during the initial two-year work programme.

It has been developed in conjunction with organisations from the public sector (including health, public health, and local authorities); research organisations and third sector organisations that have an interest in environment, health and air quality. Their feedback and input were gained through an interactive consultation process that allowed the identification of priority measures for implementation.

The outcomes that we hope to achieve through the implementation of the Framework include, but are not limited to:

- 1. Reduced exposure to nitrogen dioxide ( $NO_2$ ) and particulate matter ( $PM_{10}$  and  $PM_{2.5}$  particles that are less than 10 and 2.5 micrometres ( $\mu$ m) in diameter respectively) striving to achieve better health outcomes for people living and working in the West Midlands.
- 2. Increased awareness amongst people, communities, developers, businesses, politicians, and policymakers of the need to tackle poor air quality in the West Midlands.
- 3. Improved monitoring, data collection and communication of the data to local groups, especially those at risk. The resulting insights should be used to understand the impact of various policy measures. Findings can then be used to inform discussions concerning future prioritisation to address poor air quality (including soft measures such as behaviour change campaigns and/or infrastructure solutions).
- 4. Increased regional and national co-working and cooperation to improve air quality and health outcomes in the most efficient way possible. This will build upon the work undertaken by local authorities and use the lessons learned to make the implementation and outcomes as effective as possible.

The delivery of this Framework Implementation Plan will require collaboration across a wide range of stakeholders; it cannot be delivered by any one organisation (i.e. WMCA) acting alone. As a result, we plan to establish a Framework Delivery Group (FDG) that will complement existing governance arrangements. This will enable wider integration of regional stakeholders through focused task and finish groups tackling particular issues. More on this is outlined in **Section 7**.

Finally, the engagement and involvement of the West Midlands people and communities is fundamental to helping assess, prioritise, and implement measures. The Greener Together Citizens' Panel has already provided input into the things we should consider when deciding to move forward with a particular measure or policy. We plan to continue working with the Panel to support the roll out of the Framework Implementation Plan.

<sup>&</sup>lt;sup>1</sup> Birmingham City Council, City of Wolverhampton Council, Coventry City Council, Dudley Metropolitan Borough Council, Sandwell Metropolitan Borough Council, Solihull Metropolitan Borough Council and Walsall Metropolitan Borough Council.

<sup>&</sup>lt;sup>2</sup> Cannock Chase District Council, North Warwickshire Borough Council, Nuneaton and Bedworth Borough Council, Redditch Borough Council, Rugby Borough Council, Shropshire Council, Stratford-on-Avon District Council, Tamworth Borough Council, Telford and Wrekin Council, Warwickshire County Council and Warwick District Council.

#### Scope of the Plan

#### **Geographical Scope**

The Air Quality Framework, and subsequent Framework Implementation Plan, are applicable to the seven constituent local authorities and 11 non-constituent local authorities which make up the WMCA region. For the purposes of this work, we have focused on the role of the constituent local authorities but, as with many other environmental issues, there is scope to collaborate across different geographies. For example, the Coventry and Warwickshire Air Quality Alliance have been a stakeholder in developing the Framework.

Anything that can be delivered by WMCA, constituent local authorities or partners is considered within the scope of the Framework. Options which fall outside of the scope of the Framework typically are those which rely upon national government to promote or are not implementable within the current powers. If we identify any powers that would benefit air quality and public health, then they could form part of a future devolution deal.

#### **Roles and Responsibilities**

Table 1.1 lists the organisations involved within the development of the Air Quality Framework and their respective roles and responsibilities. There is a need to form a multi-disciplinary approach when considering measures to be implemented to improve air quality and health within the region (from transport, environmental and public health to planning etc.).

Table 1.1: Roles and Responsibilities Within the West Midlands

Organisation	anisation Responsibilities					
	Transport	Planning	Public Health	Environment (excluding air quality)*	LAQM	Clean Air Zone (CAZ)
WMCA	✓			✓		✓
Local Authorities	<b>✓</b>	~	~	<b>*</b>	✓	<b>✓</b>
Environment Act (2021) Air Quality Partners**	<b>~</b>	*	•	<b>*</b>	✓	<b>√</b>

#### Notes:

#### **Role of WMCA**

Each option within the Framework has an indicative WMCA role assigned to it, which is as follows:

- Lead WMCA would have direct responsibility and would take action;
- **Enable** WMCA can enable the option to go forward in some capacity (e.g. undertaking preliminary assessment work, providing physical items (e.g. trees) to enable the work to go forward); and
- Convene Bring parties together to discuss an issue/option and how it can be resolved. This could include
  providing inputs on challenging issues and then finding the mechanisms to address them (such as
  mitigation or adaptation).

The workplan in **Section 5** is a combination of Framework options in complementary packages and standalone measures. It captures proposed ownership and delivery partners, as well as the targeted progress/delivery stage by the end of the initial two-year period. One of the strengths of a framework approach is that options within the Framework can be initially assessed, and experience drawn upon when required for more comprehensive and targeted assessment on a case-by-case basis.

<sup>\*</sup> This is a responsibility that is shared across regional and local authorities. There are currently no statutory obligations (that sit outside planning), but the WMCA is expecting to be appointed responsible authority for the Local Nature Recovery Strategy (as outlined in the Environment Act, 2021).

<sup>\*\*</sup> Air Quality Partners may be a neighbouring local authority; a designated Relevant Public Authority (such as National Highways); the Environment Agency.

## 2. Air Quality, Policy, and Regional Summary

#### 2.1 Pollutants of Concern

This Framework is primarily dealing with two ambient (i.e. outdoor) pollutants:

- $NO_2$  is essentially a primary pollutant (directly emitted to the air). As such, it is typically emitted directly from or formed following high-temperature combustion (notably, road transport).
- PM (particularly PM<sub>2.5</sub>) PM has both primary and secondary elements (pollutants which are formed in the atmosphere, from the processing of other primary emissions.). Direct emission sources include biomass (wood) burning, combustion, road traffic, resuspended dust and dust from construction; secondary sources include particle formation from the atmospheric processing of NO<sub>2</sub>, sulphur dioxide (SO<sub>2</sub>), volatile organic compound (VOC) gases, and ammonia (NH<sub>3</sub>).

## 2.2 National Legislation, Policy, and Targets

There are several regulatory and advisory limits on air pollutants, as well as suggested policy approaches and measures for tackling poor air quality. For local authorities and the region, the most recent update to air quality limits and policy was part of the Environment Act 2021<sup>3</sup>, its subsequent regulations (The Environmental Targets (Fine Particulate Matter) (England) Regulations 2023<sup>4</sup>) and other strategies such as the Environmental Improvement Plan 2023<sup>5</sup>.

The current legally binding targets set are higher than the WHO Air Quality Guideline Values in **Table 2.1**, and therefore seen by many as not being sufficiently ambitious to maximise protection of health. It was noted in legislation that all areas within England should be able to reach the revised PM<sub>2.5</sub> target within the timescales set. However, transboundary pollution, especially in London and the south-east arising from continental Europe, was used to justify not setting a more ambitious target. As such, there is a disparity between what the Government considers an achievable target for all of England (a requirement of the Environment Act) and what the World Health Organization recommends governments should set as their PM<sub>2.5</sub> target, based on current evidence.

Table 2.1: Key Ambient Air Quality Standards (for England) and Guideline Values Set by the World Health Organization

Pollutant	Averaging Period	Government Objectives and Targets in England (µg/m³)	WHO Air Quality Guideline Values (µg/m³)	
NO <sub>2</sub>	Annual mean	40	10	
	1-hour (hourly) mean	200 (not to be exceeded more than 18 times a year)	N/A	
	24-hour (daily) mean	N/A	25 (not to be exceeded more than 3 to 4 times a year)	
PM <sub>10</sub>	Annual mean	40	15	
	24-hour (daily) mean	50 (not to be exceeded more than 35 times a year)	45 (not to be exceeded more than 3 to 4 times a year)	
PM <sub>2.5</sub>	Annual mean (in 2023)	20	5	
	Annual mean (2028 interim target)	12	5	
	Annual mean (2040 target)	10	5	

<sup>&</sup>lt;sup>3</sup> Environment Act 2021, c.30. Online: <a href="https://www.legislation.gov.uk/ukpga/2021/30/contents">https://www.legislation.gov.uk/ukpga/2021/30/contents</a>

<sup>&</sup>lt;sup>4</sup> The Environmental Targets (Fine Particulate Matter) (England) Regulations 2023 (SI 2023/96). Online: <a href="https://www.legislation.gov.uk/uksi/2023/96/contents/made">https://www.legislation.gov.uk/uksi/2023/96/contents/made</a>

<sup>&</sup>lt;sup>5</sup> Department for Environment, Food and Rural Affairs (2023) Environmental Improvement Plan 2023. Online: Environmental Improvement Plan (publishing.service.gov.uk)

#### **Local Air Quality Management**

Local authorities have had long standing responsibilities due to the *Local Air Quality Management* (LAQM) regime under the Environment Act 1995. There were amendments to the LAQM regime in the Environment Act 2021, alongside more defined responsibility for tacking local air pollution. The responsibility for addressing local air quality is now shared between designated relevant public authorities, all tiers of local government and neighbouring authorities. The key expectations have been further defined within a DEFRA policy paper<sup>6</sup> which states such as "*If the government considers local action has not gone far enough, we will consider introducing a statutory duty on local authorities*". For context, Appendix B details what the government's priorities and actions are and provides some context on what will be done nationally.

The LAQM regime requires every district and unitary authority to review and assess air quality in their area on a regular basis and present the findings in an Annual Status Report (ASR). The ASRs will identify if objectives have been, or will be, achieved at relevant locations by the required date. If an air quality management area (AQMA) is designated on the back of an ASR, an Action Plan should be prepared within 12 months following the declaration of the AQMA.

There have been varying mechanisms and measures to reduce pollutant concentrations in areas with exceedances of the air quality objectives. However, typically these are in the form of transport schemes, smaller scale mitigation, behaviour change and wider geographical controls such as Smoke Control Areas (SCAs). More recently there have been measures such as Clean Air Zones (CAZs) and Zero Emission Zones (ZEZ) that can be used as a mechanism to meet the legally binding NO<sub>2</sub> air quality objective in the shortest possible time. However, measures such as CAZs can have varying impacts on concentrations depending on the restrictions imposed, but typically the impact on NO<sub>2</sub> is greatest. For example, the Birmingham CAZ area includes approximately 5% of the city population, which is one of the major limitations in achieving any significant health benefit (for major cost). CAZs can also exacerbate social and economic inequality, however if funds are used efficiently, changes in behaviour and modal shift can provide wider benefits which may not be immediately apparent.

With the clarified responsibility to improve local air quality, it is imperative that regional solutions are implemented. This is a departure from most previous LAQM approaches, which have been primarily locally targeted when not included within a regional plan (such as a Local Transport Plan). Most local authorities have extensive experience in improving air quality within their area, focusing on NO<sub>2</sub>; however, there are potential benefits to using this knowledge to expand measures across the region and implement new ones.

## 2.3 Impacts, Sources and Regional Picture

#### Air Quality Impacts on Health and the Environment

Traditionally for **ambient air pollution**, the focus has been on  $NO_2$  and the larger particle sizes (such as  $PM_{10}$ ). However, there is a substantial evidence base that concludes<sup>7</sup>  $PM_{2.5}$  is more dangerous to human health, as the particles can penetrate more deeply into the body, lungs and even bloodstream; and is causally associated with a broader range of health outcomes than  $NO_2$ . This is reinforced within the Public Health Outcomes Framework (PHOF), where the 'Fraction of mortality attributable to particulate air pollution' only includes  $PM_{2.5}$ . As such, the Framework options have a particular focus on reducing emissions and exposure to  $PM_{2.5}$ . However, pollutants such as  $NH_3$  should not be ignored as they have both a direct impact on the natural environment and play a part in secondary  $PM_{2.5}$  formation, with emissions largely coming from agriculture.

The mortality burden of long-term exposure to outdoor air pollution (i.e., an estimate of how many people die from long-term outdoor air quality exposure) in England is estimated to be equivalent to 26,000 to 38,000 deaths a year<sup>8</sup>.

<sup>6</sup> DEFRA (2023) *Air quality strategy: framework for local authority delivery*. Online:

https://www.gov.uk/government/publications/the-air-quality-strategy-for-england/air-quality-strategy-framework-for-local-authority-delivery

<sup>&</sup>lt;sup>7</sup> An extensive evidence base on the impact of PM<sub>2.5</sub> on health is outlined within the Chief Medical Officer's annual report 2022. Online: <a href="https://assets.publishing.service.gov.uk/government/uploads/system/uploads/attachment\_data/file/1124738/chief-medical-officers-annual-report-air-pollution-dec-2022.pdf">https://assets.publishing.service.gov.uk/government/uploads/system/uploads/attachment\_data/file/1124738/chief-medical-officers-annual-report-air-pollution-dec-2022.pdf</a>

<sup>&</sup>lt;sup>8</sup> Mitsakou C et al. (2022) *UK Health Security Agency Chemical Hazards and Poisons Report Issue 28 – June 2022: Updated mortality burden estimates attributable to air pollution*. Online:

Most of these deaths attributable to outdoor air pollution are related to long-term exposure to PM<sub>2.5</sub>. WM-Air estimate that annually in the West Midlands, up to 2300 early deaths are attributable to long term PM<sub>2.5</sub> exposure. In addition to the mortality burden, there is the causation and exacerbation of both avoidable and unavoidable

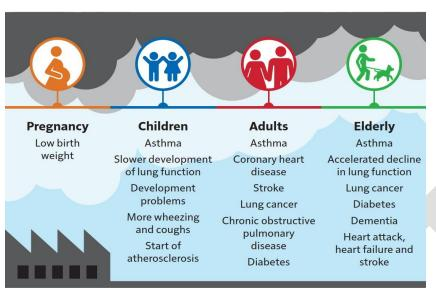


Figure 1: Health effects of air pollution throughout life. From Chief Medical Officer's 2022 Annual Report: Air Pollution

chronic illnesses, such as asthma, along with associated impacts on mental health and cognitive function. As such, exposure to poor air quality has a significant impact on quality of life, public health, and the economy, when considering associated healthcare costs. As shown in **Figure 1**, the impact of poor air quality can affect anyone during their lifetime, and impacts are typically not equal. Air quality inequality can stem from a variety of factors including socio-economics, ethnicity, age and other medical factors (such as pregnancy and pre-existing conditions).

Ambient air pollution also has an impact on the natural environment, with pollutants such as nitrogen oxides (NOx) and NH<sub>3</sub>

having an impact on sensitive plants through the formation of nitric acid in sunlight, which is a major constituent of acid rain, tropospheric ozone and smog. Through processes such as nitrogen deposition and direct toxicity, increased pollution can lead to a decrease in biodiversity and even crop damage, because some plants can adapt to the changes better than others.

**Indoor air pollution** is affected by both actions that happen indoors, and the quality of the air outdoors entering the space in question. Sources of indoor air pollution include combustion sources (such as gas boilers/hobs and solid fuel appliances like log burners), household products, furniture mould, cooking and outdoor pollutants. Indoor air quality is a less mature field of study than outdoor air quality. With improvements to outdoor air quality, it is expected that there will be an increased focus on indoor air quality, given the time that people spend indoors, and the range of behavioural and other interventions which can mitigate exposure. This can include advice on better ventilation, change to electric cooking methods, having a smoke free home (no smoking and log burners), reducing the use of harsh cleaning chemicals and keeping your home heated to prevent condensation leading to some damp and mould.

#### **Pollutant Sources Within the West Midlands**

Primary NO<sub>2</sub> and NOx emissions in the West Midlands are dominated by road transport. Within this, as typical for UK urban environments, emissions are dominated by older diesel vehicles. PM, with a lifetime of a few days, bridges this divide: PM levels in the West Midlands reflect both local emissions, and transported pollution from elsewhere (i.e. transboundary pollution). Primary PM emissions in the West Midlands also have a much wider spread of sources – including commercial and domestic combustion, industrial production and road transport. The largest single source of PM emissions in the West Midlands is domestic and commercial combustion.

Air pollutants are dispersed and transported by the wind. Weather conditions can also affect their deposition and removal. Their rate of removal from the air – or lifetime – reflects the importance of transported pollution relative to local emissions. Notably, levels of short-lived species will be dominated by local or regional emissions (e.g.  $NO_2$ ); at the opposite extreme levels of very long-lived species depend upon emissions globally (e.g. carbon dioxide  $(CO_2)$ ).

Whilst we are expecting urban  $NO_2$  to decrease with the move to electric vehicles, projections from the National Atmospheric Emissions Inventory indicate that we cannot currently anticipate an equivalent reduction in  $PM_{2.5}$  without additional interventions (related to non-exhaust PM sources: brake, tyre, and road wear, exacerbated by increased vehicle weight).

https://assets.publishing.service.gov.uk/government/uploads/system/uploads/attachment\_data/file/1083447/CHaPR\_AQ\_Special Edition 2206116.pdf

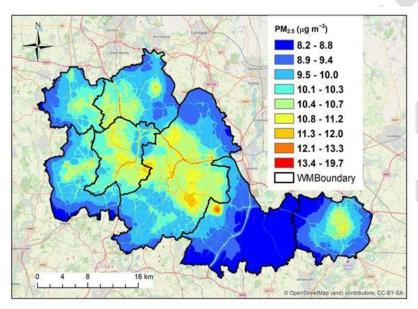
#### **West Midlands Ambient Air Quality Overview**

Ambient air quality has significantly improved over the past 50 years, particularly with notable reductions in pollutants like NO<sub>2</sub>. This trend is expected to continue as the transportation industry shifts towards lower and zero-emission vehicles. However, the decrease in particulate matter (PM) concentrations has slowed in the last decade. Moreover, PM emissions are not solely from transportation; domestic combustion, especially in the West Midlands, remains a primary source of PM emissions, and an increase in solid fuel combustion in recent years has hindered overall emission reductions.

 $NH_3$  is typically more relevant to the natural environment but is gaining importance in terms of human health. It can contribute to increased secondary  $PM_{2.5}$  concentrations through chemical reactions in the atmosphere. Ammonia emissions and concentrations have not decreased to the same extent as other pollutants.

The highest 2021 annual average PM<sub>2.5</sub> concentrations in the West Midlands are modelled in central Birmingham, Coventry, Sandwell and Walsall (as shown in **Figure 2**). This is largely supported by the monitoring undertaken by the WMCA constituent local authorities and published within their Annual Status Reports (ASRs). N.B this dataset is a modified 2016 model and therefore it has limited influence from COVID-19. This is because it utilises a 2021 vehicle

fleet that would not be affected by COVID-19.



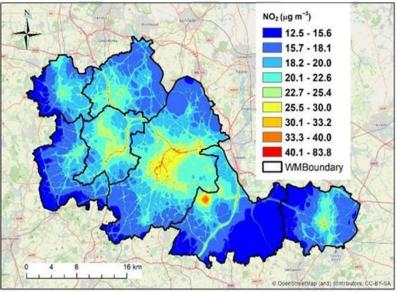


Figure 2: Predicted 2021 annual average concentrations of  $PM_{2.5}$  (top) and  $NO_2$  (bottom) in the West Midlands. Drawn from NAEI emission data & WM-Air modelling.

Across the region, monitored concentrations of PM<sub>10</sub> and PM<sub>2.5</sub> are below their respective objectives, with monitored annual mean PM<sub>2.5</sub> concentrations being below the 2040 target (10μg/m³) in recent years. This indicates that in comparison to the government's objectives, monitored PM concentrations are acceptable (although this may not capture all pollution hot spots). However, PM<sub>2.5</sub> in all areas exceeds the WHO Air Quality Guideline Value (5µg/m³); this is the situation across England, due to the combination of urban, rural, and transboundary pollution, from a mixture of natural and human origins. DEFRA mapping data indicates that ward-mean annual average PM<sub>2.5</sub> levels in 72 of the 192 wards within the West Midlands exceed 10µg/m<sup>3</sup>. Modelling by WM-Air<sup>9</sup> suggests that that 1.2m people or ca. 40% of the West Midlands' population live in wards where ward average annual mean PM<sub>2.5</sub> concentrations exceed 10µg/m³. What emerges from this data is that the least advantaged areas (highest indices of multiple deprivation (IMD) score) tend to have the worst air quality and that the picture varies depending on the data source and methodology used.

Based on the WM-Air modelling (though the Air Quality Life Assessment Tool (AQ-LAT), across the WMCA area in 2021, the estimated fraction of mortality attributable to particulate air pollution was 7.5%, which is higher than the West Midlands average (includes non-

<sup>&</sup>lt;sup>9</sup> Zhong J et al. (2021) Atmosphere 2021, 12(8), 983: Using Task Farming to Optimise a Street-Scale Resolution Air Quality Model of the West Midlands (UK). Accessed online: https://www.mdpi.com/2073-4433/12/8/983

WMCA local authorities) and English average. Sandwell is predicted to have the highest fraction at 7.9%, whilst Solihull, has the lower fraction of attributable mortality in the WMCA area. It should be noted that national PHOF fractions are based on national modelling and have a lower fraction in companion. Although the regional  $PM_{2.5}$  monitoring results are promising when compared to the Government's 2040 target, meeting more ambitious targets will reduce the burden and promote a wide array of benefits to the region. These include but are not limited to improvements in health, reduction in inequality and financial benefits of a healthier and more productive West Midlands.

For  $NO_2$ , there have been historical exceedances of the annual mean objective prior to COVID-19, and locations in the West Midlands where  $NO_2$  exceeded the objective during covid affected years (2020 and 2021). In line with the national trends, the number of locations exceeding the annual mean  $NO_2$  objective has been decreasing over the past 15 years, however in some urban locations, the concentrations are not decreasing at the same rate as elsewhere within the region. The results for 2022 (the first year to not have significant COVID-19 related impacts) are currently being prepared by local authorities, so this will provide further update on the progress made in dealing with road-source  $NO_2$  emissions and exceedances of the annual mean  $NO_2$  objective.



### 3. Framework Overview

In response to member questions on air quality, WMCA in conjunction with the WM-Air project at the University of Birmingham, prepared an Air Quality Options paper<sup>10</sup>, which was presented to the WMCA Board in February 2022.

An initial overview of actions was identified in this paper, but there was recognition that this needed to be translated into an Air Quality Framework comprising a list of options assessed and prioritised against criteria including health outcomes, wider benefits, feasibility of implementation, cost, and timescales as well as the likelihood to deliver air quality improvements. The Air Quality Framework took these options and included additional options following discussions with constituent local authorities and research from other key sources (such as from DEFRA<sup>11</sup>). The main Framework document details each of the stages in the Framework process. **Figure 3** below provides a summary of the stages of work undertaken.

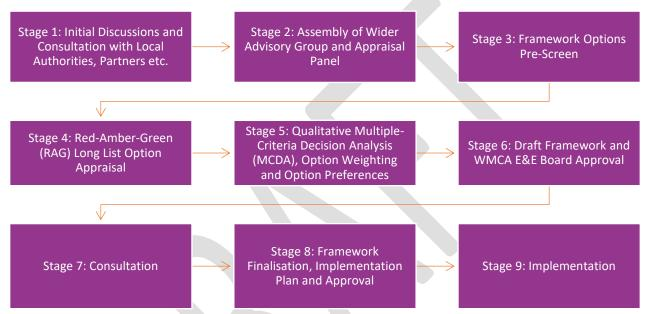


Figure 3: Framework Stages and Workflow

At the inception of the Framework, and throughout the process, regular discussion and consultation was undertaken with TfWM, constituent local authorities and partners such as WM-Air. Details of the contributors and consultees for the Framework are given in **Appendix C**. These discussions shaped the Framework's scope and direction, along with specific options which had not been previously identified. The WMCA's Greener Together Citizens' Panel also led the development of guiding principles that should be used as part of the detailed assessment and implementation of options outlined in this Framework Implementation Plan. More detail on how the Air Quality Framework options were appraised can be found in the document here (weblink will be inserted when a fully designed version of the Framework is available).

A targeted consultation process was also undertaken in August 2023, culminating in an in-person workshop event. Organisations from the public sector (including health, public health, and local authorities); research; and third sector organisations that have an interest in environment, health and air quality were invited to the event. The workshop event allowed for relevant decision makers and other key organisations to provide feedback on the draft Framework document, discuss air quality issues and make recommendations on the options they would like included within this document. Following the consultation event, feedback and comments were collated along with the option recommendations for inclusion within this Air Quality Framework Implementation Plan. The resultant list of priorities within **Section 5** provides a challenging, but achievable set of packages and measures to improve air quality within the region.

<sup>&</sup>lt;sup>10</sup> WM-Air (2022) Air Quality in the West Midlands: Option Paper Online:

https://governance.wmca.org.uk/documents/s6510/Appendix.pdf

<sup>&</sup>lt;sup>11</sup> Wood Group UK (2022) Study to identify potential measures to reduce future PM2.5 concentrations to inform PM2.5 target development. Online:

## 4. Wider West Midlands Strategic Approach

The Air Quality Framework, and this Framework Implementation Plan, do not sit within a policy vacuum. Strategic approach, and delivery, is dependent on effective coordination across other WMCA and local authority functions. These predominantly relate to:

- Existing air quality plans (especially local authority Air Quality Action Plans and strategies)
- Transport plans, including the TfWM Local Transport Plan (LTP), and associated area strategies and implementation plans.
- Net zero plans. At a regional level this is the WM2041 plan (and the associated Five-Year Plan) as well as local authority net zero strategies.
- Other linked area of work, e.g. regional and local public health and natural environment plans.

These are represented in the diagram below (**Figure 4**). We expect the Air Quality Framework Delivery Group to work with all of these areas as part of delivery (also see governance in **Section 7**).

## WMCA Air Quality Framework – strategy alignment

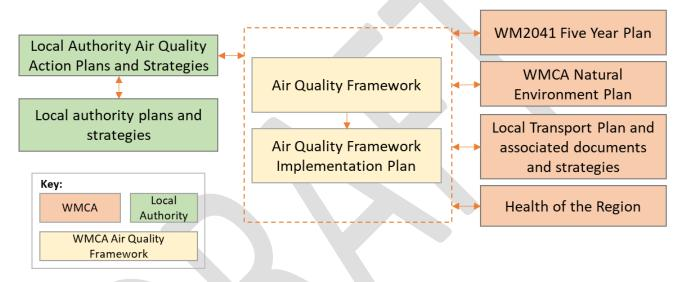


Figure 4: Alignment of the WMCA Air Quality Framework to Regional Strategies

Within the boxes in the above diagram, there are specific plans and strategies that will be relevant to the successful delivery of air quality improvements. For example, the local authority plans and strategies box represents planning, local net zero plans, public health strategy, transport and natural environment (noting these may not necessarily be interlinked at a local authority level). We will be relying on the work with local authorities to identify areas where the Air Quality Framework can support on delivery and consistency.

Further, each of these plans/ strategies will be on a different cycle of renewal, approval, and adoption. As a result, the aim would be for the Air Quality Framework to support the provision of up-to-date information and action on addressing air quality for inclusion where appropriate.

## 5. Our priorities 2023 – 2025

This section outlines the priorities of the Framework for the next two years by providing a set of work packages (WP) and measures to progress. The tables within this section provide an overview of the following:

- What each package or measure will deliver;
- Expected stage of delivery for the next two years;
- Cross references to the Framework options;
- Ownership for delivery and stakeholders/consultees;
- Indicative costs; and
- Risks and dependencies.

The overall scope, tasks required to progress, and funding requirements vary across the work packages and measures. As such, there are varied levels of delivery targeted within the two-years this document covers, grouped as:

- Outline feasibility stage;
- Business case prepared;
- Funding sought/secured;
- Early stage implementation; and
- Full implementation.

The Framework options vary in scope and granularity, with some options within the Framework having logical synergies with others. Where this is the case and there is benefit to a combined delivery, options have been grouped together into a work package. These include:

- WP1 Monitoring and Digital Engagement (Table 5.1);
- WP2 Air Quality Communications (Table 5.2);
- WP3 Schools (Table 5.3);
- WP4 General Air Quality Engagement and Behaviour Change (Table 5.4);
- WP5 Dedicated Engagement and Behaviour Change Package for Domestic Combustion (Table 5.5);
- WP6 Net Zero and Retrofit (Table 5.6);
- WP7 Planning and Air Quality Assessment (Table 5.7);
- WP8 Natural Environment (Table 5.8); and
- WP9 Research (Table 5.9).

Many of the work packages are interconnected with common themes and actions, so there will be opportunities for reduced overheads when it comes to resourcing, finances, and delivery. Key aspects such as the building of communication channels and monitoring of outcomes can be applied across all work packages.

Those options that represent larger distinct works by themselves or do not naturally fit into the above structure have been retained as standalone measures. These standalone measures have the potential to be incorporated into existing or future work (such as the TfWM LTP) and the Framework Delivery Group will have a role in optimising the delivery of these measures, whether that be processing with a measure in isolation or have it incorporated into other packages. **Table 5.10** (Transport for West Midlands and local authority standalone transport measures) and **Tables 5.11** and **5.12** (additional standalone measures for WMCA, Transport for West Midlands and local authorities) summarise the measures that have not been placed into a work package. In all the tables below, the Framework options which make up the work packages or measures are stated, with the option description, followed by the Framework option identifier (such as 'MON1') in brackets.

Regarding finances and funding sources, an assumption has been made that officer time will be available from local authorities, supported by a WMCA officer post (currently financed by DEFRA). We do, however, recognise that there are significant capacity issues in terms of delivery in the constituent local authorities, which is a potential risk to delivery of some of these programmes. Providing additional resource through external support will be critical for success.

Some work packages and measures can be delivered in conjunction with existing projects and work (with some additional funding or officer time), but others will need standalone funding. Indicative resource requirements for the next 2 years have been identified against these.

Much of the engagement and behaviour change work can be delivered through existing officer time, potential additional resources and by leveraging the benefits of having more of a regional approach. Others, such as those relating to transport and infrastructure, will be much more complex to estimate financially and will have to be determined once allocated to a delivery partner and once a scope is defined. The Framework Delivery Group will play an integral role in identifying sources of finance and resourcing the delivery of the work packages and measures. In advance of this, it has already been demonstrated that the WMCA and seven constituent local authorities are able to attract funding through DEFRA grants and DLUHC funding. There is also the scope for Section 106 (S106) funding and funds raised on the back of revised planning guidance (i.e. damage cost calculations) to support specific work packages in the future.

Where the costs of stand-alone measures and work packages are not yet known, the following scale has been applied based on professional judgement:

- £ Officer time, or below £50,000
- ££ Between £100,000 and £250,000
- fff Above £500,000

## **Proposed Work Packages**

Table 5.1: WP1 - Monitoring and Digital Engagement

Monitoring ar	nd Digital Engagement		
Package Summary	Establish a West Midlands wide low-cost sensor network, along with an associated standalone website, network standard and behaviour change elements. This will bring together existing indicative low-cost sensors from local authorities, plus existing monitoring that is used for compliance. This will enable increased understanding of particulate concentrations within the region and provide tools to reduce exposure and emissions to benefit public health. The network will be designed in conjunction with partners and with guidance/standards to be shaped by upcoming DEFRA low-cost sensor guidance.		
Expected Delivery	Full implementation		
Consisting of Framework Options	<ul> <li>Establish, manage, and maintain a West Midlands wide low-cost sensor network, with an associated standalone website that includes existing regional data and other air quality information that is effective for behaviour change. (MON1)</li> <li>Establish regional standards on air quality monitoring covering all monitoring types to ensure that the data being acquired is robust and the equipment used is to a minimum standard. (MON2)</li> <li>Use a centralised West Midlands air quality network website as a data store to enable various analyses. (MON4)</li> <li>Use low-cost sensors to capture high level domestic combustion data to be used in effective behavioural change advertisement and create real life stories/case studies. (EBC9)</li> <li>Provide a centralised online public resource and/or platform for engagement and behaviour change coordination across the West Midlands. (EBC30)</li> <li>Use a regional air quality website to deliver key air quality information and effective information to facilitate behavioural change through a single point for the West Midlands. (EBC31)</li> <li>Interactive online resources to demonstrate air quality issues. (EBC32)</li> </ul>		
Proposed WMCA Role and Ownership	WMCA to <b>lead</b> , with local authority and partner input.	Stakeholders/ Consultees	Local authorities, TfWM, communities, medical professionals/GPs and businesses.
Indicative Two-Year Costs and Sources	£640k (already secured through DEFRA grant and DLUHC funding), likely to cover up to five years.	Risks	Long term viability without long term funding. Dating of equipment due to adoption of new technologies/fragmentation of technologies. Lack of promotion and engaging materials on the centralised website leading to lack of usage.
Indicative Long-Term	TBC following finalisation of scope and procurement, however existing funds	Dependencies	External funding (including promotion), local authority highways/TfWM support for

Costs and	
Sources	

expected to provide support to five years (ff-fff).

installation on lampposts where required and property owner consent.

## Table 5.2: WP2 - Air Quality Communications

Air Quality Communications				
Package Summary	Produce a communications strategy and materials to harmonise and maximise the effective delivery of air quality communications throughout the West Midlands. This would include using existing channels of communications (such as local authority communication teams) and leveraging trusted advisors to disseminate key information to those that need it the most. Having coordinated and harmonised air quality messaging will be key to increasing awareness and leading to changes in behaviour. Utilising local authority public health teams will be critical in the creation and dissemination of materials through existing partnerships and communication channels			
Expected Delivery	Early stage to full implementation			
Consisting of Framework Options	<ul> <li>Use health professionals to educate and disseminate targeted air quality information to vulnerable and at-</li> </ul>			
Proposed WMCA Role and Ownership	WMCA to <b>lead</b> , with local authorities supporting on local implementation.	Stakeholders/ Consultees	Local authorities (air quality, public health, and communication teams), TfWM, healthcare, communities, and external organisations.	
Indicative Two-Year Costs and Sources	Set up and initial delivery of the work package expected to be in the region of £80,000. This would include a feasibility study/business case for an alert system and healthcare system integration.	Risks	Poor public reach due to lack of coordination in communications, no agreement on messaging and key messages, conflicting messaging, lack of support within communities. No scope to update healthcare systems to integrate air quality alerts/warnings leading to lack of use.	
Indicative Long-Term Costs and Sources	TBC following feasibility – Expected to be officer time, any identified promotional costs and long-term support of air quality alert system if implemented (£-££).	Dependencies	Establishment of strong communication channels, agreement on messaging, frequency, and style. Lessons learnt and outputs from the WMCA led DEFRA behaviour change project.	

Table 5.3: WP3 - Schools

Schools	
Package Summary	Produce a coordinated approach to engaging with West Midlands schools on air quality. Several local authorities already undertake schools' engagement. However, utilising existing experience, lessons learnt and contacts to deliver a consistent engagement programme and accreditation scheme should provide better air quality outcomes in a more time and financial efficient way. Working with a wide range of partners and local organisations will allow for greater access to secondary and further education establishments, which are historically difficult to engage with (due to such factors as resourcing, time, and curriculum relevancy). There should be engagement and linkages to existing programmes and working with existing groups who campaign in the area (such as Mums for Lungs).
Expected Delivery	Early-stage implementation
Consisting of	<ul> <li>Introduce a West Midlands schools accreditation and education scheme for air quality. (EBC28)</li> <li>Develop and deliver a consistent regional schools engagement programme across the West Midlands, with flexibility to account for variations across the area (such as city vs suburban locations). (PH4)</li> </ul>

Schools	Schools				
Framework Options					
Proposed WMCA Role and Ownership	WMCA to <b>enable</b> , with local authorities leading on local implementation	Stakeholders/ Consultees	Schools, local authorities (air quality, public health, and communication teams), TfWM, communities and external organisations.		
Indicative Two-Year Costs and Sources	Establishment of the region wide programme and initial delivery of the work package expected to be in the region of £100,000.	Risks	Low uptake by schools (particularly secondary schools) because of lack of time/resourcing, duplication of work. Lack of officer time leading to fewer schools and a smaller programme.		
Indicative Long-Term Costs and Sources	TBC following feasibility – Expected to be officer time + any identified promotional costs (£). Potential sources to be investigated, could include section 106 agreement or damage cost assessment funding steams (where in place and applicable). Potential funding request from DEFRA etc.	Dependencies	Sufficient officer time and promotion to provide an effective programme.		

Table 5.4: WP4 - General Air Quality Engagement and Behaviour Change

General Air C	Quality Engagement and Behaviour Change			
Package Summary	Produce a public health toolkit (a collection of authoritative and adaptable resources) and toolbox of measures (a package of measures for implementation) to raise the awareness of air quality issues and how changes in behaviour can have both personal and wider benefits. This should also include information on general behaviour change on better transport choices and small changes to reduce personal emissions when possible. The toolkit and toolbox approach will aim to reduce the ongoing resourcing burden, as resources and measures are collated for easier implementation. Linkages to the air quality communications package is key to disseminate information and ensure the information reaches everyone within the West Midlands. There will be key interactions with the DEFRA behaviour change project regarding campaigns that could be implemented, and the lessons learnt.			
Expected Delivery	Early stage to full implementation			
Consisting of Framework Options	<ul> <li>Raise awareness of wider general indoor air quality issues, how to manage and potential solutions. (EBC4)</li> <li>Provide information on how to reduce personal exposure to poor air quality outside of the home and what can be benefits can be. (EBC25)</li> <li>Develop a small public health toolkit between stakeholders which standardises air quality communications and phrases across the West Midlands to ensure that communications are consistent and effective. (EBC26)</li> <li>Develop a toolbox of measures that local authorities can easily implement and have pre-packaged communications packages that local authorities can use to promote the measures. (PH3)</li> </ul>			
Proposed WMCA Role and Ownership	WMCA to <b>lead</b> , with local authorities supporting on local implementation.	Stakeholders/ Consultees	Local authorities (air quality, public health, and communication teams), TfWM, healthcare, communities, external organisations, and businesses.	
Indicative Two-Year Costs and Sources	£350,000 funding secured through DEFRA for a seven behaviour change programmes across the WMCA area (covering themes in WP4 and WP5)	Risks	Poor public reach due to lack of coordination in communications, no agreement on messaging and key messages, conflicting messaging, lack of support within communities. Lack of officer time leading to a smaller programme.	
Indicative Long-Term Costs and Sources	TBC following feasibility – Expected to be officer time + any identified promotional costs (£). Potential sources to be investigated, could include section 106 agreement or damage cost assessment funding steams (where in place and applicable).	Dependencies	Establishment of strong communication channels, agreement on messaging, frequency, and style. Lessons learnt and outputs from the WMCA led DEFRA behaviour change project.	

Table 5.5: WP5 - Dedicated Engagement and Behaviour Change Package for Domestic Combustion

Dedicated Engagement and Behaviour Change Package for Domestic Combustion					
Package Summary	Produce an effective regional engagement and behaviour change campaign to raise the profile of domestic combustion issues, particularly log burning, and the steps that can be taken to reduce non-essential emissions and exposure. Many residents are unaware of the health risks that even DEFRA approved appliances can have on their household's health and others within the region. Using lessons learnt from the DEFRA behaviour change project and others (such as the London Wood Burning Project), the package will aim to inform and promote small changes in behaviour to reduce a major source of PM <sub>2.5</sub> emissions within the region. Reducing the level of misinformation and misconceptions regarding log burning and domestic combustion will be key, as will driving home the real-world health risks. It should be noted that there is the potential to deal with some aspects of domestic combustion through the planning process, via planning conditions on new development alongside Building Regulations requirements.				
Expected Delivery	Early-stage implementation				
Consisting of Framework Options	<ul> <li>To raise awareness of specific air quality issues and potential solutions associated with the use of log burners, fireplaces, and bonfires. (EBC1)</li> <li>Raise awareness of air quality issues and potential solutions associated with general domestic combustion. (EBC2)</li> <li>Raise awareness for when solid fuel combustion is required, to ensure the correct fuels are used (i.e. dry seasoned wood). (EBC3)</li> </ul>				
Proposed WMCA Role and Ownership	WMCA to <b>lead</b> , with local authorities supporting on local implementation.	Stakeholders/ Consultees	Local authorities (air quality, public health, and communication teams), healthcare, communities, external organisations, and businesses.		
Indicative Two-Year Costs and Sources	£350,000 funding secured through DEFRA for a seven behaviour change programmes across the WMCA area (covering themes in WP4 and WP5)	Risks	Poor public reach due to lack of coordination in communications, no agreement on messaging and key messages, conflicting messaging, lack of support within communities. Lack of officer time leading to a smaller programme. Adverse publicity when targeting non-essential combustion. Potential cost of living implications for small minority who have combustion appliances as their main source of heating and hot water.		
Indicative Long-Term Costs and Sources	TBC following feasibility – Expected to be officer time + any identified promotional costs (£). Potential sources to be investigated, could include section 106 agreement or damage cost assessment funding steams (where in place and applicable).	Dependencies	Establishment of strong communication channels, agreement on messaging, frequency, and style. Lessons learnt and outputs from the WMCA led DEFRA behaviour change project.		

Table 5.6: WP6 - Net Zero and Retrofit

Net Zero and	Retrofit
Package	Leverage existing WMCA and local authority net zero initiatives to promote the co-benefits of addressing air
Summary	quality and Net Zero at the same time, for example through the WMCA Net Zero Neighbourhood programme.
	The incorporation of air quality as a greater component and recognising both the benefit and disbenefits of
	climate and net-zero action will promote air quality issues and promote changes that reduce emissions and
	exposure when implemented. The retrofit scheme will also have the potential to target more deprived areas
	and reduce the exposure of those most affected by poor air quality. Links to the changes in indoor air quality
	because of retrofit could be made, with promotional campaigns undertaken. There are also opportunities for
	the new WM-Net Zero research project to support and provide outputs, alongside linkages to other research,
	such as Framework option PH5 (Research into the real-world exposure of West Midlands residents (including
	the differences in exposure based on age and socio-economic situation) and what measures can be effectively
	implemented based on the findings).

Net Zero and	Net Zero and Retrofit				
Expected Delivery	Full implementation				
Consisting of Framework Options	<ul> <li>Metrics for improving air quality, to capture co-benefits from net zero actions and for policy to reduce regional health inequalities. (CNZ1)</li> <li>Reduce Fuel Combustion by Improving home Energy Efficiency. (DOM1)</li> <li>Supporting the transition from gas central heating. (DOM4)</li> <li>Support landlords and homeowners in accessing grants to retrofit. (DOM6)</li> </ul>				
Proposed WMCA Role and Ownership	WMCA to <b>lead</b> , with local authorities supporting on local implementation.	Stakeholders/ Consultees	Local authorities (air quality, public health, net zero and planning teams), TfWM, WM-Net Zero, businesses, housing organisations, healthcare, and communities.		
Indicative Two-Year Costs and Sources	Officer time (£) from an air quality perspective but tying into existing packages with significant funding. Potential additional costs if indoor air quality monitoring is undertaken to assess retrofit programmes	Risks	Potential costs to lead to meaningful change when based on air quality grounds. Message getting lost in the net zero messaging. Lack of officer time. Cost of living crisis impacting affordability of measures.		
Indicative Long-Term Costs and Sources	TBC following feasibility – Officer time (£) from an air quality perspective but tying into existing packages (£££). Potential sources to be investigated, could include section 106 agreement or damage cost assessment funding steams (where in place and applicable).	Dependencies	Continuation of current net zero programmes, net zero neighbourhoods' expansion.		

Table 5.7: WP7 - Planning and Air Quality Assessment

Planning and	Air Quality Assessment Considerations			
Package Summary	Air quality Assessment Considerations  Air quality is a material planning consideration and ensuring that the planning process both promotes and addresses air quality issues is a key aspect of delivering better air quality outcomes. By having specific aspects of planning identified as best practice consistently throughout the West Midlands, standards can be raised, and developers know what is required. Some aspects such as air quality positive/neutral (i.e. ensuring that new developments' transport and building emissions do not worsen air quality; and maximising air quality benefits, while minimising exposure) and health impact assessments may require a longer-term approach, however they can be powerful tools to reduce future emissions and exposure for both new and existing residents. There should be a clear process on what should be done when there is a potential negative impact on air quality/public health. This will ensure it is clear for developers and consultants on what is expected and how this should be dealt with, ideally prior to a planning decision being made. There is the potential to expand existing requirements for damage cost assessments to fund air quality initiatives and promote higher standards of development.			
Expected Delivery	Business case to early-stage implementatio	n		
Consisting of Framework Options	<ul> <li>Establish a region wide planning and design for air quality best practice document which will be kept updated with local, regional, and national changes in guidance and legislation. (PPG1)</li> <li>Introduce air quality neutral and/or air quality positive assessments into the planning process across the West Midlands. (PPG2)</li> <li>Including Health Impact Assessments (HIA) in planning applications and containing air quality. (PPG8)</li> <li>Ensure that there is the sufficient assessment/integration of transport plans and projects (such as area transport strategies and mitigation schemes) to ensure that the air quality impacts are quantified and where necessary, mitigated. (TRN1)</li> <li>Land use planning – strongly promote development locations that minimize the need to travel and promote public transport use, and ensure sufficient sustainable transport provision is provided up-front of development opening. (NBE8)</li> </ul>			
Proposed WMCA Role and Ownership	WMCA to <b>enable/convene</b> , to be led by local authorities.	Stakeholders/ Consultees	Local authorities (air quality, public health and planning teams), TfWM and communities	

Planning and	anning and Air Quality Assessment Considerations			
Indicative Two-Year Costs and Sources	£60,000 to bring in external delivery support.	Risks	Patchy implementation, evolving planning processes, legislation, guidance etc. Political support for additional planning processes and policy. Lack of officer time. Existing national and local planning policy typically leads to air quality issues in practice being low in the decision-making process.	
Indicative Long-Term Costs and Sources	Officer time (£)	Dependencies	Proposed changes to the National Planning Policy Framework (NPPF), emerging local plans including enhanced air quality considerations.	

Table 5.8: WP8 - Natural Environment

Natural Envi	ronment				
Package Summary	Through its role as the Responsible Authority to deliver the Local Nature Recovery Strategy and the Natural Environment Plan, the WMCA is best placed to coordinate on natural environment aspects. To begin with, this will involve promoting the best ways to use the natural environment to improve air quality within the West Midlands, but also finding ways in which existing methods (such as biodiversity net gain (BNG)) can be leveraged to promote better air quality outcomes.				
Expected Delivery	Early-stage implementation				
Consisting of Framework Options	<ul> <li>Leverage modified biodiversity net gain (BNG) metrics to improve urban design and reduce exposure to poor air quality. (NBE1)</li> <li>Working though the Natural Environment Plan to identify best uses of green infrastructure for air quality. (NBE5)</li> </ul>				
Proposed WMCA Role and Ownership	WMCA to <b>lead</b> , with local authorities supporting on local implementation and policy  Stakeholders/ Consultees  Stakeholders/ Consultees  Local authorities (air quality, public health, planning and natural environment teams), partners, communities, and developers.				
Indicative Two-Year Costs and Sources	Officer time (+ DEFRA funding through Local Nature Recovery Strategy Responsible Authority function)  Risks Uptake from constituent local authorities, developers (due to costs). Willingness for developers to engage. Lack of officer time.				
Indicative Long-Term Costs and Sources	Officer time (£)	Dependencies	Local Nature Recovery Strategy, adjustment to BNG metrics		

Table 5.9: WP9 - Research

Research	
Package Summary	Further detailed research into real-world emissions and population exposure in the West Midlands is key in understanding the best measures and policy that can be applied. Extensive work is already being performed by WM-Air within the West Midlands, and has directly informed this framework and implementation plan, but additional research will enable us to determine the best path to better air quality outcomes. Additionally, creating new links with research institutions and commercial partners will allow for the research into more complex issues within the region such as increased road wear and improving road surface materials.
Expected Delivery	Funding secured to early-stage implementation
Consisting of Framework Options	<ul> <li>Understand the relative importance of within-region emissions and transported air pollution for WMCA air quality. (MON5)</li> <li>Research into the real-world exposure of West Midlands residents (including the differences in exposure based on age and socio-economic situation) and what measures can be effectively implemented based on the findings. (PH5)</li> <li>Research on the effectiveness of new technologies for reducing pollutant concentrations in the built environment. (NBE12)</li> </ul>

Research					
	<ul> <li>Research the sources and methods for effective secondary aerosol formation reduction and how these can be implemented across commercial, industrial and agriculture. (CIA21)</li> </ul>				
Proposed WMCA Role and Ownership	WMCA to <b>convene</b> , with WM-Air at the University of Birmingham to lead.	Stakeholders/ Consultees	Research institutions, WMCA, Local authorities (air quality, public health, and communication teams), TfWM, healthcare, communities, businesses, and industry.		
Indicative Two-Year Costs and Sources	Utilising existing research streams (£)	Risks	Potential difficulty in providing the resolution required across the region. Additional data may be required for particular emission sources, which may be expensive.		
Indicative Long-Term Costs and Sources	TBC depending on funding coming forward and existing funding streams (££-£££)	Dependencies	Ongoing WM-Air funding and capacity within the workstreams. Finding research institutions with existing complementing workstreams or where there is funding available.		

**Tables 5.10** to **5.12** overleaf provide a summary of the measures that have not been put into a work package but are still a priority over the next two years. The measures mostly relate to transport, however there are built environment and other considerations. As with the work packages above, the expected 'delivery stage' of the measures is subject to assessment, feasibility studies, business cases and funding.



**Table 5.10: Transport for West Midlands and Local Authority Standalone Measures** 

Framework Option	TRN4	TRN8	TRN11	TRN15
Measure	Introduction of new Low Traffic Neighbourhoods and local area environmental traffic management measures.	Achieve a zero emission West Midlands bus fleet by 2030 and consider use which brings greatest benefit to areas with poor air quality in the deployment strategy.	Explore the case for workplace parking levies and other effective demand management measures as part of area strategies for the West Midlands.	Speed limit reduction (or dynamic speed limits) on high-speed roads.
Expected Delivery Stage	Outline feasibility stage	Early-stage implementation	Outline feasibility stage	Business case prepared
Proposed WMCA Role and Ownership	WMCA to <b>convene</b> - TfWM and local authorities to lead	WMCA to <b>convene</b> - TfWM and local authorities to lead	WMCA to <b>convene</b> - TfWM and local authorities to lead	WMCA to <b>convene</b> - TfWM and local authorities to lead
Indicative Two- Year Costs and Sources	dicative Two- ar Costs and  Officer time (£)  TBC - Dependant on implementation timescales, but most implementation		Officer time and dependant on appraisal required (£-££)	Delivery of a business case, estimated to be in the region of £30,000.
Indicative Long- Term Costs and Sources	Dependant on specific scheme. Will have associated assessment and feasibility costs. Local Transport Plan and other potential sources to be investigated. Could include section 106 agreement or damage cost assessment funding steams (where in place and applicable). (£££)	Some funding available - ZEBRA funded 124 zero emission buses and Coventry All Electric Bus City (£££)	Officer and management time (£-££)	Dependant on scope scheme. However, officer time and assessment costs will be primary costs (££-£££).
Stakeholders/ Consultees	Communities and local businesses	Communities, local businesses, and transport companies	Communities and local businesses	National Highways, communities, local businesses
Risks	Community and business reception. Will require detailed assessment to identify any issues with redistribution.	Increase to ticket prices. May not always target the most deprived areas or those with the highest pollutant concentrations. Potential for unknown changes in PM emissions due to heaver vehicles, but the change depends on the existing fleet.	May be difficult to promote politically across the West Midlands as it will be an additional cost to businesses/workers.	Would require political sign off and National Highways support. Unknown level of upgrades required to enforce.
Dependencies	Promotion by local authorities and appropriate assessment.	LTP implementation	Promotion by local authorities and appropriate assessment.	National Highways support

Table 5.11: Additional Standalone Measures for WMCA, Transport for West Midlands and Local Authorities (1)

Framework Option	TRN16	NBE11	NBE2	NBE9
Measure	Investigate the lowering and enforcement of speed limits in urban centres and residential areas to address localised transport related air pollution. This includes further roll-out of 20 mph speed limits.	Construction of new high quality cycle tracks and other cycle infrastructure in accord with West Midlands cycle network planning, including links between key developments and key services to promote mode shift from car.	Promote transport schemes and road alterations that include effective green infrastructure to reduce exposure to poor air quality.	Creation of Low Traffic Neighbourhoods and local area environmental traffic management as part of the design of new developments which promotes sustainable transport use.
Expected Delivery Stage	Outline feasibility stage	Business case prepared	Early-stage implementation	Business case prepared
Proposed WMCA Role and Ownership	WMCA to <b>convene</b> - TfWM and local authorities to lead	WMCA to <b>convene</b> - TfWM and local authorities to lead	WMCA to <b>convene</b> - TfWM and local authorities to lead	WMCA to <b>convene</b> - TfWM and local authorities to lead
Indicative Two- Year Costs and Sources	Delivery of a business case, estimated to be in the region of £30,000.	Dependant on specific scheme. Will have associated assessment and feasibility costs. Local Transport Plan and other potential sources to be investigated. Could include section 106 agreement or damage cost assessment funding steams (where in place and applicable). (£££)	Officer time (£)	Officer time (£)
Indicative Long- Term Costs and Sources	Dependant on scope. Will have associated assessment and feasibility costs. Local Transport Plan and other potential sources to be investigated. Could include section 106 agreement or damage cost assessment funding steams (where in place and applicable). (£££)	TBC	Officer time (£)	Dependant on specific scheme. Local Transport Plan and other potential sources to be investigated. Could include section 106 agreement or damage cost assessment funding (£££)
Delivery Stakeholders	Communities and local businesses	Communities, local businesses, road safety teams, local and national cycling groups.	Communities, local businesses, research institutions.	Communities and local businesses
Risks	Potentially lower speeds in urban areas may worsen air quality. May need street feature changes instead and risks road safety	Getting the required funding. Ensuring that the cycle lanes are fit for purpose and that modal shift occurs due to changes in behaviour.  Minimising impacts on existing congested areas.	Promoting green infrastructure that is effective. Long term maintenance costs. Space constraints.	Will require detailed assessment to identify any issues with redistribution. Investment in alternative transport and cycle lanes etc.
Dependencies	Promotion by local authorities and appropriate assessment.	LTP implementation.	LTP and Natural Environment Plan implementation.	Promotion by local authorities through transport and planning, and appropriate assessment.

Table 5.12: Additional Standalone Measures for WMCA, Transport for West Midlands and Local Authorities (2)

Framework Option	PPG14	PPG19	Stretch Air Quality Targets
Measure	Continue to roll out school streets programmes to reduce traffic and emissions in the vicinity of schools when there is transient exposure.	Provide training for members/decision makers through a standalone air quality literacy training programme to ensure they are up to date on air quality matters.	The adoption of stretch targets which are more ambitious in terms of timescales and pollutant concentration targets than the UK Government air quality targets. These should be closer to World Health Organisation (WHO) targets for NO2 and PM2.5 to benefit public health.
Expected Delivery Stage	Full implementation	Full implementation	Business case prepared and targets agreed
Proposed WMCA Role and Ownership	WMCA to <b>convene</b> - TfWM and local authorities to lead	WMCA to <b>lead</b> .	WMCA to <b>lead</b> in partnership with a delivery partner (such as WM-Air)
Indicative Two- Year Costs and Sources	Dependant on specific scheme. Will have associated assessment and feasibility costs. Local Transport Plan and other potential sources to be investigated. Could include section 106 agreement or damage cost assessment funding steams (where in place and applicable). (£££)	Funded through the DEFRA Air Quality grant.	Delivery of a business case and research, estimated to be in the region of £25,000, assuming WM-Air can be mobilised to support on the work with their regional air quality model.
Indicative Long- Term Costs and Sources	TBC	Officer time and programme running costs (£)	N/A
Delivery Stakeholders	Communities, local businesses, police, road safety teams and transport companies	Members and local authorities.	Members, local authorities, research partners.
Risks	Impacts on parents where there aren't viable alternatives to travel to school safely. Ensuring issues are not displaced.	Promotion will be required to ensure uptake.	Adoption across the region within air quality policies is key to ensure that the region has a common goal. Reliant on funding and adoption of Framework measures. Transboundary emissions are outside of the control of the region.
Dependencies	Continued support and implantation by TfWM and local authorities.	DEFRA Air Quality grant.	Utilisation of the WM-Air regional model for efficiency. Support from local authorities.

## 6. Delivery and Ways of working

We are committed to making the work delivered through this Air Quality Framework Implementation Plan as open and transparent as possible. The WMCA is in the process of developing an air quality website where progress against our different projects/programmes will be shared. This will include a map illustrating the location of sensors across the region with near to real time data on air quality across the WMCA region. Constituent local authorities will be able to add data and shape the website where possible. We will also look to publish data through the WMCA Environment and Energy Dashboard (which will be live in 2024).

Throughout our delivery, we will be evaluating the success of our projects and programmes. Given the diverse nature of our projects, there will not necessarily be a single approach to monitoring and evaluation; each project/programme will have its own methodology. There is also a commitment to provide regular updates to both the Environment and Energy Board, Transport Delivery Overview and Scrutiny and the Strategic Transport Board (outlined in the governance below).

#### **Greener Together Citizens' Panel**

The Greener Together Citizens' Panel has also developed a number of guiding principles for our air quality project implementation and we are committed to working with these and the Panel hereon in. Bringing a representative group of citizens together is a powerful way to understand both acceptability and need for putting particular programmes and infrastructure in place, as well as to shape the way we deliver them. An initial report from the Greener Together Citizens' Panel on air quality is available here (web link to be inserted once initial report is finalised). For wider input and consultation, we also have the opportunity to discuss air quality related issues with the Greener Together Forum, a quarterly meeting open to anyone to attend.

#### **Implementation and Action**

The establishment of a Framework Delivery Group, defined ways of working and defined governance will guide the Framework programme forward in an efficient manner. This will ensure that there is representation from relevant stakeholders and that work is driven forward in a responsible way, whilst maximising outcomes across the West Midlands. More details on the Framework Delivery Group can be found in **Section 7**.

Some packages and measures will require additional assessment, consultation, and funding. As such, there are varied levels of targeted delivery within the two-years this document covers. Typically, the implementation target for the larger and more complex packages and measures will be more towards feasibility and securing funding. This is to ensure that the packages and measures are appropriately appraised for impacts, communities are consulted and that the funding and resourcing is in place. This should not be seen as a lack of ambition, but as a drive to proceed with more complex action across the region as quickly as possible, in a way that is measured and can have the most meaningful impact. Detailed feasibility studies and business cases will also enable partner organisations such as WM-Air to assist with complex package appraisal to quantify the changes on communities and optimise health and economic outcomes.

Many of the engagement and behaviour change, communications and monitoring and digital packages can begin quickly and achieve early-stage to full implementation within the two-year period covered by this document. These packages have the potential to provide cost-efficient changes in behaviour that can reduce health impacts and make small changes to reduce emissions. Through secured DEFRA funding and the Framework, the increase in regional cooperation and coworking will provide a strong base to implement the larger regional packages and measures in the shortest timescales.

Finally, any projects and programmes will be subject to sign-off through the WMCA's Single Assurance Framework.

## 7. Governance and financing

To ensure that the Framework is delivering for the whole WMCA, we will establish an Air Quality Framework Delivery Group. The Group will form a core membership comprising the 7 constituent local authorities, WMCA and TfWM. This will also facilitate engagement with air quality partners (as identified in the Environment Act, 2021) as well as bringing additional expertise on board to support different air quality issues that are common to all partners.

Other relevant partners will either be included in the Framework Delivery Group itself or brought into task and finish groups to bring specific expertise forward as necessary. These additional partners could bring experience in relation to public health, environment, research and innovation. Suggestions made through the consultation process include:

- Public health (Directors of Public Health as well as the UK Health Security Agency)
- Local authority representation (air quality, behaviour change and net zero officers)
- Community group representation
- Political stakeholder (such as a member of the WMCA Environment and Energy Board)
- A member of the University of Birmingham's WM-Air Team
- Business representative
- Birmingham International Airport
- National Highways
- National Express
- National Rail
- West Midlands Fire Service

Terms of reference for the Framework Delivery Group will be established with a proposal to meet quarterly. The task and finish groups will enable specific stakeholders to come together around focused/ technical issues such as planning, procurement or monitoring and data.

It is important that the Framework Delivery Group compliments existing governance arrangements – this has been outlined in the **Figure 6** below. This recognises that air quality is of interest to both the environment and transport portfolios at the WMCA. The incorporation of wider governance arrangements and their role within the Framework Governance will be agreed by the Framework Delivery Group.

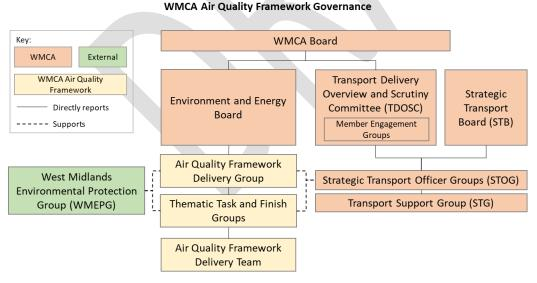


Figure 6: Proposed WMCA Air Quality Framework Governance Structure

Resourcing of the Air **Quality Framework** Implementation Plan will be critical for success. The DEFRA Air Quality grant, secured in March 2023, will support the implementation of some of the priority measures, especially in relation to behaviour change and establishment of a low-cost sensor network, and availability of data to support decision-making across the region. Bringing in experience from lessons learned in other project

delivery, as well as consolidating the learning and sharing from projects delivered through the Framework Implementation Plan will be key. The successful delivery of other measures will be dependent on resourcing and business cases and subject to the WMCA Board approval. Financing and investment into delivery will be a central element of the Framework Delivery Group work.

## 8. How you can get involved

Delivery of the actions in the Air Quality Framework Implementation Plan will need to be a collaborative effort. As highlighted in **Figure 6**, there are multiple stakeholders that will be important in supporting action over the two years of this Plan, and then delivering the remaining ambition set out in the West Midlands Air Quality Framework.

We will seek to provide opportunities for information-sharing and collaboration as we deliver the Framework Implementation Plan. Some of these, including community engagement events and a conference, are part of an existing DEFRA-funded project.

If you would like to be kept up-to-date on our work on air quality, or would like to find out about how you could get more involved with delivery, then please email the WMCA Environment Team: <a href="mailto:environment@wmca.org.uk">environment@wmca.org.uk</a>



# **Appendices**

## Appendix A – Glossary

## Table A.1 – Glossary of Terms

AQAP AIR Quality Action Plan AGMA Air Quality Management Area ASR Annual Status Report BEV Battery electric vehicle CAS Clean air strategy CAZ Clean air zone Constituent Wood American Council, Coventry City Council, Dudley Metropolitan Borough Council, Sandwell Metropolitan Borough Council, Solihull Metropolitan Borough Council and Walsall Metropolitan Borough Council DEFRA Department of Environment, Food and Rural Affairs DIUHC Department for Levelling Up., Housing and Communities EV Electric vehicle FDG Framework Delivery Group Greener Together Citizens' Panel Citizens' Panel LA Local authority LOcal authority LOcal authority LOcal authority LOcal authority LOCAL Metropolitan Borough Council, Solihull Metropolitan Borough Council and Walsall Metropolitan Borough Council LTP Local authority LOCAL Metropolitan Borough Council Solihull Metropolitan Borough Council and Walsall Metropolitan Borough Council LTP Local authority LOCAL Metropolitan Borough Council Solihull Metropolitan Borough Council Station Council Solihull Metropolitan Borough Council Solihull Metropolitan Borough Council Solihull Metropolitan Borough Council Station Council Solihull Metropolitan Borough Council Solihull Metropolitan Borough Council Solihull Metropolitan Borough Council Station Council Solihull Metropolitan Borough Council	Term	Meaning		
ASR Annual Status Report  BEV Battery electric vehicle  CAS Clean air strategy  CAZ Clean air zone  Constituent WMCA member local authorities with full voting rights. This is comprised of Birmingham City Council, City of Wolverhampton Council, Coventry City Council, Dudley Metropolitan Borough Council, Sandwell Metropolitan Borough Council, Solihull Metropolitan Borough Council and Walsall Metropolitan Borough Council, Solihull Metropolitan Borough Council and Walsall Metropolitan Borough Council Council.  DEFRA Department of Environment, Food and Rural Affairs  DLUHC Department for Levelling Up, Housing and Communities  EV Electric vehicle  FDG Framework Delivery Group  Greener Agroup of 30 citizens of the West Midlands who are participating in a Panel to deliberate on some of the climate and environmental issues facing the West Midlands. More information on the Panel, and the selection process, can be found here: Greener Together Citizens Panel (wmca.org.uk)  LA Local authority  LAQM Local air quality management  LEZ Low emission zone  LTP Local transport plan  MCDA Multi-criteria decision analysis  Measure A Framework option that has been selected for implementation.  NAEI National atmospheric emissions inventory  NHs Ammonia  NO2 Nitrogen dioxide - a gaseous component of air pollution and is often produced by the combustion of fossil fuels, such as in car engines and power plants.  Non-constituent local authorities with reduced voting rights. This is comprised of Cannock Chase District Council, North Warwickshire Borough Council, Nuneaton and Bedworth Borough Council, Tamworth Borough Council, Telford and Wrekin Council, Sundaylic Council, Sundaylic down on A proposed action within the Framework that can be selected for use as a standailone or combined into a wide (NO) and nitrogen dioxide (NO).  Option A proposed action within the Framework that can be selected for use as a standailone or combined into a	AQAP	Air Quality Action Plan		
BEV Battery electric vehicle  CAS Clean air strategy  CAZ Clean air zone  Constituent local authorities with full voting rights. This is comprised of Birmingham City Council, City of local authorities Wolverhampton Council, Coventry City Council, Dudley Metropolitan Borough Council, Sandwell Metropolitan Borough Council, Solihuli Metropolitan Borough Council and Walsali Metropolitan Borough Council, Solihuli Metropolitan Borough Council and Walsali Metropolitan Borough Council, Solihuli Metropolitan Borough Council and Walsali Metropolitan Borough Council, Solihuli Metropolitan Borough Council and Walsali Metropolitan Borough Council, Solihuli Metropolitan Borough Council, Red Local Solihuli Metropolitan Borough Council, Stoppshire Council, Stoppshire Council, Italian Council, Red Metropolitan Borough Council, Red West Midands Warwickshire County Council, Italian Council, Red West Metropolitan Borough Council, Red Metropolitan Borough C	AQMA	Air Quality Management Area		
CAS Clean air strategy CAZ Clean air zone Constituent local authorities with full voting rights. This is comprised of Birmingham City Council, City of local authorities with full voting rights. This is comprised of Birmingham City Council, City of local authorities with full voting rights. This is comprised of Birmingham City Council, City of Metropolitan Borough Council, Solihull Metropolitan Borough Council, and Walsall Metropolitan Borough Council, and Walsall Metropolitan Borough Council.  DEFRA Department of Environment, Food and Rural Affairs  DLUHC Department for Levelling Up, Housing and Communities  EV Electric vehicle  FDG Framework Delivery Group  Greener Citizens of the West Midlands who are participating in a Panel to deliberate on some of the climate and environmental issues facing the West Midlands. More information on the Panel, and the selection process, can be found here: Greener Together Citizens Panel (wmca.org.uk)  LA Local authority  LAQM Local air quality management  LEZ Low emission zone  LTP Local transport plan  MCDA Multi-criteria decision analysis  Measure A Framework option that has been selected for implementation.  NAEI National atmospheric emissions inventory  NHs Ammonia  NO <sub>2</sub> Nitrogen dioxide - a gaseous component of air pollution and is often produced by the combustion of fossil fuels, such as in car engines and power plants.  Non-constituent MCAC member local authorities with reduced voting rights. This is comprised of Cannock Chase District Council, Rugby Borough Council, Shropshire Council, Nuneaton and Bedworth Borough Council, Rugby Borough Council, Shropshire Council, Stratford-on-Avon District Council, Tamworth Borough Council, Rugby Borough Council, Shropshire Council, Nuneaton and Bedworth Borough Council, Telford and Wrekin Council and Warwickshire County Council. It also includes Warwick District Council as an observer with no voting rights.  NOX Nitrogen oxides - NOX is a collective term used to refer to a group of reactive nitrogen oxide, primarily nitric oxide (	ASR	Annual Status Report		
Constituent local authorities  WMCA member local authorities with full voting rights. This is comprised of Birmingham City Council, City of Wolverhampton Council, Coventry City Council, Dudley Metropolitan Borough Council, Sandwell Metropolitan Borough Council, Solihull Metropolitan Borough Council and Walsall Metropolitan Borough Council.  DEFRA  Department of Environment, Food and Rural Affairs  DLUHC  Department for Levelling Up, Housing and Communities  EV  Electric vehicle  FDG  Framework Delivery Group  Greener  Together Citizens' Panel  LA  Local authority  LAOM  Local air quality management  LEZ  Low emission zone  LTP  Local transport plan  MCDA  Multi-criteria decision analysis  Measure  A Framework option that has been selected for implementation.  NAEI  National atmospheric emissions inventory  NHa  Ammonia  NO2  Nitrogen dioxide - a gaseous component of air pollution and is often produced by the combustion of fossil fuels, such as in car engines and power plants.  Non-constituent  MCA member local authorities with reduced voting rights. This is comprised of Cannock Chase District Council, Rugby Borough Council, Shropshire Council, Nuneaton and Bedworth Borough Council, Tamworth Borough Council, Rugby Borough Council, Shropshire Council, Nuneaton and Bedworth Borough Council, Tamworth Borough Council, Talgeby Borough Council, Talgeb	BEV	Battery electric vehicle		
Constituent WMCA member local authorities with full voting rights. This is comprised of Birmingham City Council, City of local authorities Wolverhampton Council, Coventry City Council, Dudley Metropolitan Borough Council, Sandwell Metropolitan Borough Council.  DEFRA Department of Environment, Food and Rural Affairs  DLUHC Department for Levelling Up, Housing and Communities  EV Electric vehicle  FDG Framework Delivery Group  Greener Citzens' Panel climate and environmental issues facing the West Midlands. More information on the Panel, and the selection process, can be found here: Greener Together Citzens Panel (wmca.org.uk)  LAQIM Local authority  LOQI transport plan  MCDA Multi-criteria decision analysis  Measure A Framework option that has been selected for implementation.  NAEI National atmospheric emissions inventory  NHs Ammonia  NO2 Nitrogen dioxide - a gaseous component of air pollution and is often produced by the combustion of fossil fuels, such as in car engines and power plants.  NOn-constituent WCA member local authorities with reduced voting rights. This is comprised of Cannock Chase District Council, North Warwickshire Borough Council, North Warwickshire Borough Council, Strafford-on-Avon District Council, Tamworth Borough Council, Redditch Borough Council, Redditch Borough Council, Redditch Borough Council, Redditch Borough Council, Roth Warwickshire Borough Council, Strafford-on-Avon District Council, Tamworth Borough Council, Roth Warwickshire Borough Council, Strafford-on-Avon District Council, Tamworth Borough Council, Redo North Borough Council, Redditch Borough Council, Roth Warwickshire Borough Council as an observer with no voting rights.  NOX Nitrogen oxides - NOx is a collective term used to refer to a group of reactive nitrogen oxide, primarily nitric oxide (NO) and nitrogen dioxide (NO <sub>2</sub> ).	CAS	Clean air strategy		
local authorities Wolverhampton Council, Coventry City Council, Dudley Metropolitan Borough Council, Sandwell Metropolitan Borough Council and Walsall Metropolitan Borough Council and Perposed action within the Framework that can be selected for use as a standalone or combined into a	CAZ	Clean air zone		
DLUHC Department for Levelling Up, Housing and Communities  EV Electric vehicle  FDG Framework Delivery Group  Greener Cogether Citizens' Panel  Local authority  LA Local authority  LA Local authority  LOCAL A Framework Delivery Group  Multi-criteria decision analysis  Measure A Framework option that has been selected for implementation.  NAEI National atmospheric emissions inventory  NH3 Ammonia  NO2 Nitrogen dioxide - a gaseous component of air pollution and is often produced by the combustion of fossil fuels, such as in car engines and power plants.  Non-constituent local authorities  WMCA member local authorities with reduced voting rights. This is comprised of Cannock Chase District Council, North Warwickshire Borough Council, Nuneaton and Bedworth Borough Council, Redditch Borough Council, Regby Borough Council, Shropshire Council, Stratford-on-Avon District Council, Telford and Wrekin Council and Warwickshire County Council. It also includes Warwick District Council, Telford and Wrekin Council and Warwickshire County Council. It also includes Warwick District Council, Telford and Wrekin Council and Warwickshire County Council. It also includes Warwick District Council as an observer with no voting rights.  NOX Nitrogen oxides - NOx is a collective term used to refer to a group of reactive nitrogen oxide, primarily nitric oxide (NO) and nitrogen dioxide (NO <sub>2</sub> ).		Wolverhampton Council, Coventry City Council, Dudley Metropolitan Borough Council, Sandwell Metropolitan Borough Council, Solihull Metropolitan Borough Council and Walsall Metropolitan Borough		
EV Electric vehicle  FDG Framework Delivery Group  Greener Cogether Citizens' Panel  A group of 30 citizens of the West Midlands who are participating in a Panel to deliberate on some of the climate and environmental issues facing the West Midlands. More information on the Panel, and the selection process, can be found here: Greener Together Citizens Panel (wmca.org.uk)  LA Local authority  LAQM Local air quality management  LEZ Low emission zone  LTP Local transport plan  MCDA Multi-criteria decision analysis  Measure A Framework option that has been selected for implementation.  NAEI National atmospheric emissions inventory  NH3 Ammonia  NO2 Nitrogen dioxide - a gaseous component of air pollution and is often produced by the combustion of fossil fuels, such as in car engines and power plants.  Non-constituent local authorities  WMCA member local authorities with reduced voting rights. This is comprised of Cannock Chase District Council, North Warwickshire Borough Council, Nuneaton and Bedworth Borough Council, Redditch Borough Council, Rugby Borough Council, Stratford-on-Avon District Council, Tamworth Borough Council, Telford and Wrekin Council and Warwickshire Countil, Stratford-on-Avon District Council, Tamworth Borough Council, Telford and Wrekin Council and Warwickshire Countil, Stratford-on-Avon District Council, Tamworth Borough Council, Telford and Wrekin Council and Warwickshire Countil, Stratford-on-Avon District Council, Tamworth Borough Council, Telford and Wrekin Council and Warwickshire Countil, Stratford-on-Avon District Council, Telford and Wrekin Council and Warwickshire Countil, Stratford-on-Avon District Council, Tamworth Borough Council, Telford and Wrekin Council and Warwickshire Countil, Stratford-on-Avon District Council, Telford and Wrekin Council and Warwickshire Countil Council as an observer with no voting rights.  NOX Nitrogen oxides - NOX is a collective term used to refer to a group of reactive nitrogen oxide, primarily nitric oxide (NO) and nitrogen dioxide (NO <sub>2</sub> ).	DEFRA	Department of Environment, Food and Rural Affairs		
FDG Framework Delivery Group  Greener Cogether Climate and environmental issues facing the West Midlands. More information on the Panel, and the selection process, can be found here: Greener Together Citizens' Panel  LA Local authority  LAQM Local air quality management  LEZ Low emission zone  LTP Local transport plan  MCDA Multi-criteria decision analysis  Measure A Framework option that has been selected for implementation.  NAEI National atmospheric emissions inventory  NH3 Ammonia  NO2 Nitrogen dioxide - a gaseous component of air pollution and is often produced by the combustion of fossil fuels, such as in car engines and power plants.  Non-constituent local authorities  WMCA member local authorities with reduced voting rights. This is comprised of Cannock Chase District Council, North Warwickshire Borough Council, Nuneaton and Bedworth Borough Council, Redditch Borough Council, Rugby Borough Council, Shropshire Council, Nuneaton and Bedworth Borough Council, Rugby Borough Council, Shropshire Council, Stratford-on-Avon District Council, Tamworth Borough Council, Telford and Wrekin Council and Warwickshire County Council. It also includes Warwick District Council, Telford and Wrekin Council and Warwickshire County Council. It also includes Warwick District Council, Telford and Wrekin Council and Warwickshire County Council. It also includes Warwick District Council as an observer with no voting rights.  NOX Nitrogen oxides - NOx is a collective term used to refer to a group of reactive nitrogen oxide, primarily nitric oxide (NO) and nitrogen dioxide (NO <sub>2</sub> ).	DLUHC	Department for Levelling Up, Housing and Communities		
Greener Together Clitizens' Panel  A group of 30 citizens of the West Midlands who are participating in a Panel to deliberate on some of the climate and environmental issues facing the West Midlands. More information on the Panel, and the selection process, can be found here: Greener Together Citizens Panel (wmca.org.uk)  LA  Local authority  LAQM  Local air quality management  LEZ  Low emission zone  LTP  Local transport plan  MCDA  Multi-criteria decision analysis  Measure  A Framework option that has been selected for implementation.  NAEI  National atmospheric emissions inventory  NH3  Ammonia  NO2  Nitrogen dioxide - a gaseous component of air pollution and is often produced by the combustion of fossil fuels, such as in car engines and power plants.  Non-constituent local authorities  WMCA member local authorities with reduced voting rights. This is comprised of Cannock Chase District  Council, North Warwickshire Borough Council, Nuneaton and Bedworth Borough Council, Redditch Borough Council, Rugby Borough Council, Shropshire Council, Stratford-on-Avon District Council, Tamworth Borough Council, Telford and Wrekin Council and Warwickshire County Council. It also includes Warwick District Council as an observer with no voting rights.  NOX  Nitrogen oxides - NOx is a collective term used to refer to a group of reactive nitrogen oxide, primarily nitric oxide (NO) and nitrogen dioxide (NO2).  Option  A proposed action within the Framework that can be selected for use as a standalone or combined into a	EV	Electric vehicle		
Together Citizens' Panel  Local authority  Local air quality management  LEZ  Low emission zone  LTP  Local transport plan  MCDA  Multi-criteria decision analysis  Measure  A Framework option that has been selected for implementation.  NAEI  National atmospheric emissions inventory  NH3  Ammonia  NO2  Nitrogen dioxide - a gaseous component of air pollution and is often produced by the combustion of fossil fuels, such as in car engines and power plants.  Non-constituent  local authorities  Council, North Warwickshire Borough Council, Nuneaton and Bedworth Borough Council, Redditch Borough Council, Rugby Borough Council, Shropshire Council, Stratford-on-Avon District Council, Tamworth Borough Council, Telford and Wrekin Council and Warwickshire County Council. It also includes Warwick District Council as an observer with no voting rights.  Nox  Nitrogen oxides - NOx is a collective term used to refer to a group of reactive nitrogen oxide, primarily nitric oxide (NO) and nitrogen dioxide (NO2).  Option  A proposed action within the Framework that can be selected for use as a standalone or combined into a	FDG	Framework Delivery Group		
LAQM Local air quality management  LEZ Low emission zone  LTP Local transport plan  MCDA Multi-criteria decision analysis  Measure A Framework option that has been selected for implementation.  NAEI National atmospheric emissions inventory  NH <sub>3</sub> Ammonia  NO2 Nitrogen dioxide - a gaseous component of air pollution and is often produced by the combustion of fossil fuels, such as in car engines and power plants.  Non-constituent local authorities WMCA member local authorities with reduced voting rights. This is comprised of Cannock Chase District Council, North Warwickshire Borough Council, Nuneaton and Bedworth Borough Council, Redditch Borough Council, Nerth Warwickshire Borough Council, Stratford-on-Avon District Council, Tamworth Borough Council, Telford and Wrekin Council and Warwickshire County Council. It also includes Warwick District Council as an observer with no voting rights.  NOX Nitrogen oxides - NOx is a collective term used to refer to a group of reactive nitrogen oxide, primarily nitric oxide (NO) and nitrogen dioxide (NO <sub>2</sub> ).	Together	climate and environmental issues facing the West Midlands. More information on the Panel, and the		
LEZ Low emission zone  LTP Local transport plan  MCDA Multi-criteria decision analysis  Measure A Framework option that has been selected for implementation.  NAEI National atmospheric emissions inventory  NH <sub>3</sub> Ammonia  NO <sub>2</sub> Nitrogen dioxide - a gaseous component of air pollution and is often produced by the combustion of fossil fuels, such as in car engines and power plants.  Non-constituent local authorities WMCA member local authorities with reduced voting rights. This is comprised of Cannock Chase District Council, North Warwickshire Borough Council, Nuneaton and Bedworth Borough Council, Redditch Borough Council, Rugby Borough Council, Shropshire Council, Stratford-on-Avon District Council, Tamworth Borough Council, Telford and Wrekin Council and Warwickshire County Council. It also includes Warwick District Council as an observer with no voting rights.  NOX Nitrogen oxides - NOx is a collective term used to refer to a group of reactive nitrogen oxide, primarily nitric oxide (NO) and nitrogen dioxide (NO <sub>2</sub> ).	LA	Local authority		
LTP Local transport plan  MCDA Multi-criteria decision analysis  Measure A Framework option that has been selected for implementation.  NAEI National atmospheric emissions inventory  NH <sub>3</sub> Ammonia  NO <sub>2</sub> Nitrogen dioxide - a gaseous component of air pollution and is often produced by the combustion of fossil fuels, such as in car engines and power plants.  Non-constituent local authorities WMCA member local authorities with reduced voting rights. This is comprised of Cannock Chase District Council, North Warwickshire Borough Council, Nuneaton and Bedworth Borough Council, Redditch Borough Council, Rugby Borough Council, Stratford-on-Avon District Council, Tamworth Borough Council, Telford and Wrekin Council and Warwickshire County Council. It also includes Warwick District Council as an observer with no voting rights.  NOX Nitrogen oxides - NOx is a collective term used to refer to a group of reactive nitrogen oxide, primarily nitric oxide (NO) and nitrogen dioxide (NO <sub>2</sub> ).  Option A proposed action within the Framework that can be selected for use as a standalone or combined into a	LAQM	Local air quality management		
MCDA Multi-criteria decision analysis  Measure A Framework option that has been selected for implementation.  NAEI National atmospheric emissions inventory  NH <sub>3</sub> Ammonia  NO <sub>2</sub> Nitrogen dioxide - a gaseous component of air pollution and is often produced by the combustion of fossil fuels, such as in car engines and power plants.  Non-constituent local authorities with reduced voting rights. This is comprised of Cannock Chase District Council, North Warwickshire Borough Council, Nuneaton and Bedworth Borough Council, Redditch Borough Council, Rugby Borough Council, Shropshire Council, Stratford-on-Avon District Council, Tamworth Borough Council, Telford and Wrekin Council and Warwickshire County Council. It also includes Warwick District Council as an observer with no voting rights.  NOx Nitrogen oxides - NOx is a collective term used to refer to a group of reactive nitrogen oxide, primarily nitric oxide (NO) and nitrogen dioxide (NO <sub>2</sub> ).  Option A proposed action within the Framework that can be selected for use as a standalone or combined into a	LEZ	Low emission zone		
Measure A Framework option that has been selected for implementation.  NAEI National atmospheric emissions inventory  NH <sub>3</sub> Ammonia  NO <sub>2</sub> Nitrogen dioxide - a gaseous component of air pollution and is often produced by the combustion of fossil fuels, such as in car engines and power plants.  Non-constituent local authorities with reduced voting rights. This is comprised of Cannock Chase District Council, North Warwickshire Borough Council, Nuneaton and Bedworth Borough Council, Redditch Borough Council, Rugby Borough Council, Shropshire Council, Stratford-on-Avon District Council, Tamworth Borough Council, Telford and Wrekin Council and Warwickshire County Council. It also includes Warwick District Council as an observer with no voting rights.  NOx Nitrogen oxides - NOx is a collective term used to refer to a group of reactive nitrogen oxide, primarily nitric oxide (NO) and nitrogen dioxide (NO <sub>2</sub> ).	LTP	Local transport plan		
NAEI  National atmospheric emissions inventory  NH <sub>3</sub> Ammonia  NO <sub>2</sub> Nitrogen dioxide - a gaseous component of air pollution and is often produced by the combustion of fossil fuels, such as in car engines and power plants.  Non-constituent local authorities  WMCA member local authorities with reduced voting rights. This is comprised of Cannock Chase District Council, North Warwickshire Borough Council, Nuneaton and Bedworth Borough Council, Redditch Borough Council, Rugby Borough Council, Shropshire Council, Stratford-on-Avon District Council, Tamworth Borough Council, Telford and Wrekin Council and Warwickshire County Council. It also includes Warwick District Council as an observer with no voting rights.  NOx  Nitrogen oxides - NOx is a collective term used to refer to a group of reactive nitrogen oxide, primarily nitric oxide (NO) and nitrogen dioxide (NO <sub>2</sub> ).  Option  A proposed action within the Framework that can be selected for use as a standalone or combined into a	MCDA	Multi-criteria decision analysis		
NH <sub>3</sub> Ammonia  NO <sub>2</sub> Nitrogen dioxide - a gaseous component of air pollution and is often produced by the combustion of fossil fuels, such as in car engines and power plants.  Non-constituent local authorities  Non-constituent Council, North Warwickshire Borough Council, Nuneaton and Bedworth Borough Council, Redditch Borough Council, Rugby Borough Council, Stropshire Council, Stratford-on-Avon District Council, Tamworth Borough Council, Telford and Wrekin Council and Warwickshire County Council. It also includes Warwick District Council as an observer with no voting rights.  NOx  Nitrogen oxides - NOx is a collective term used to refer to a group of reactive nitrogen oxide, primarily nitric oxide (NO) and nitrogen dioxide (NO <sub>2</sub> ).  Option  A proposed action within the Framework that can be selected for use as a standalone or combined into a	Measure	A Framework option that has been selected for implementation.		
NO2 Nitrogen dioxide - a gaseous component of air pollution and is often produced by the combustion of fossil fuels, such as in car engines and power plants.  Non-constituent local authorities WMCA member local authorities with reduced voting rights. This is comprised of Cannock Chase District Council, North Warwickshire Borough Council, Nuneaton and Bedworth Borough Council, Redditch Borough Council, Rugby Borough Council, Shropshire Council, Stratford-on-Avon District Council, Tamworth Borough Council, Telford and Wrekin Council and Warwickshire County Council. It also includes Warwick District Council as an observer with no voting rights.  NOX Nitrogen oxides - NOx is a collective term used to refer to a group of reactive nitrogen oxide, primarily nitric oxide (NO) and nitrogen dioxide (NO <sub>2</sub> ).  Option A proposed action within the Framework that can be selected for use as a standalone or combined into a	NAEI	National atmospheric emissions inventory		
fuels, such as in car engines and power plants.  Non-constituent local authorities with reduced voting rights. This is comprised of Cannock Chase District Council, North Warwickshire Borough Council, Nuneaton and Bedworth Borough Council, Redditch Borough Council, Rugby Borough Council, Shropshire Council, Stratford-on-Avon District Council, Tamworth Borough Council, Telford and Wrekin Council and Warwickshire County Council. It also includes Warwick District Council as an observer with no voting rights.  NOx Nitrogen oxides - NOx is a collective term used to refer to a group of reactive nitrogen oxide, primarily nitric oxide (NO) and nitrogen dioxide (NO <sub>2</sub> ).  Option A proposed action within the Framework that can be selected for use as a standalone or combined into a	NH <sub>3</sub>	Ammonia		
local authorities  Council, North Warwickshire Borough Council, Nuneaton and Bedworth Borough Council, Redditch Borough Council, Rugby Borough Council, Shropshire Council, Stratford-on-Avon District Council, Tamworth Borough Council, Telford and Wrekin Council and Warwickshire County Council. It also includes Warwick District Council as an observer with no voting rights.  NOx  Nitrogen oxides - NOx is a collective term used to refer to a group of reactive nitrogen oxide, primarily nitric oxide (NO) and nitrogen dioxide (NO <sub>2</sub> ).  Option  A proposed action within the Framework that can be selected for use as a standalone or combined into a	NO <sub>2</sub>			
oxide (NO) and nitrogen dioxide (NO <sub>2</sub> ).  Option  A proposed action within the Framework that can be selected for use as a standalone or combined into a		Council, North Warwickshire Borough Council, Nuneaton and Bedworth Borough Council, Redditch Borough Council, Rugby Borough Council, Shropshire Council, Stratford-on-Avon District Council, Tamworth Borough Council, Telford and Wrekin Council and Warwickshire County Council. It also includes Warwick District		
	NOx			
	Option			

Term	Meaning		
PM	Particulate matter - a complex mixture of tiny solid particles and liquid droplets suspended in the air. These particles vary in size, composition, and origin and can have significant effects on air quality, human health, and the environment.		
PM <sub>10</sub>	Particulate matter with an aerodynamic diameter of less than 10 micrometres.		
PM <sub>2.5</sub>	Particulate matter with an aerodynamic diameter of less than 2.5 micrometres.		
Primary pollutants	Pollutants that are emitted directly into the atmosphere because of human activities or natural processes. These pollutants are released in their original form and are not the result of chemical reactions in the atmosphere. An example of a primary pollutant are gases such as NO2 producing during combustion.		
RAG	Red-amber-green. A traffic light rating system is a system for indicating the status of a variable using red, amber or green.		
SCA	Smoke control area – a designated area where you cannot release smoke from a chimney; and you can only burn authorised fuel, unless you use an appliance approved by Defra. There are also penalties that can be applied if your chimney releases smoke in a smoke control area or if you buy unauthorised fuel to use in an appliance that's not approved by Defra.		
Secondary pollutants	Pollutants that are not emitted directly into the atmosphere but are formed in the atmosphere through chemical reactions involving primary pollutants, atmospheric constituents (like sunlight, water vapor, and oxygen), and sometimes natural sources. An example of this is secondary particulate matter that is formed from ammonia due to reactions in the air.		
TfWM	Transport for West Midlands is the public body responsible for co-ordinating transport services within the WMCA area		
UK	United Kingdom		
μm	Micrometre - one thousandth of a millimetre		
VOC	Volatile Organic Compounds		
WM-Air	The West Midlands Air Quality Improvement Programme – WM-Air is a NERC funded initiative, led by the University of Birmingham.		
WMCA	West Midlands Combined Authority		
Work package	A group of measures brought together to form a larger package of work.		

#### Appendix B – Proposed Government Priorities and Actions

The Air quality strategy: framework for local authority delivery policy paper provides an overview of the government's priorities and actions to address air quality issues. The actions will shape changes on a national scale and the West Midlands Air Quality Framework sits below it to realise change on a regional scale.

#### The priorities are:

- Planning reforms helping to deliver on air quality.
- Building capacity in local councils through training, guidance and knowledge sharing.
- Reducing emissions from industrial sources through improved enforcement of environmental permits.
- Reducing pollution from domestic burning through smoke control areas and cleaner fuels.
- Raising awareness within local communities of air quality impacts and how to reduce them.
- Boosting active travel and public transport to improve air quality.

#### The actions for the government are as follows:

- "The government will align air quality reporting zones with local government boundaries, to empower councils, increase transparency and accountability.
- The government will work with local authorities to improve the UK-Air website and other air quality web services.
- The government will look to strengthen the effect of Smoke Control Areas. We will consult on tougher stove standards for Smoke Control Areas, potentially lowering the smoke limit for newly installed stoves from 5g smoke per hour.
- We will consult on tougher emission standards for Manufactured Solid Fuels reducing both smoke emissions and sulphur levels.
- We will explore policies to incentivise a shift from older, more polluting devices towards newer appliances which meet our tough new emission standard.
- We will provide updated guidance, templates, and information to support local authorities in reducing emissions from domestic burning.
- We will continue to roll out the UK best available techniques framework for large and medium industry, and develop it further to cover new technologies
- We are exploring a similar approach for smaller industrial installations, allowing out-dated regulatory standards to be updated more frequently.
- We will consider closer alignment between the Local Air Quality Management and permitting regimes, so that swifter, more complementary action can be taken to resolve local air quality issues.
- We will consider how to boost local authority regulatory capacity and capability including exploring how the fees and charges system can be improved to provide better cost recovery.
- We will require that an increasing proportion of car and van sales from each manufacturer are zero tailpipe emission from 2024 onwards.
- We are investing in research programmes to develop methods to prevent or reduce emissions from nonexhaust vehicle sources, such as brake and tyre wear.
- Through Active Travel England, we will continue to support cycling and walking.
- We will consider actions to improve air quality on the Strategic Road Network as part of developing the next Road Investment Strategy 2025 to 2030.
- The government will consult on bringing dairy and intensive beef farms within scope of environmental permitting.
- We will continue to issue funding to invest in slurry storage infrastructure to reduce ammonia emissions, with an increased budget of £33.9 million made available in April 2023 and two further rounds to follow.
- We will consult on new rules to reduce ammonia emissions from organic manure, including requirements for low emission techniques for slurry and digestate spreading.
- The government will develop new guidance on mould and damp for the housing sector.
- The government has launched the Air Quality Information System review in December 2021. The remit of the two-year review is to provide a series of actionable, evidence-based improvements which could be made to the government's provision of air quality information.

- The government will develop a best practice guide on outdoor burning that can be provided to members of the public to help reduce emissions.
- The government will share communications assets and other material of wider relevance with local authorities to use in their own communications.
- We will consult further on the detail of a combined design stage emission prevention and quantitative assessment approach.
- The government will continue considering the responses to the recent National Planning Policy Framework consultation which closed on 2 March 2023.



## Appendix C – Framework Contributors and Consultees

Table C.1 - Core Contributors and Consultees (to date)

Organisation	WMCA	TfWM	WM-Air at the University of Birmingham	Constituent Local Authorities (Air Quality)	WSP
Members	Alex Jones (WMCA Air Quality Framework Lead/WSP), Jackie Homan (Head of Environment) and Mike Webb (Natural Capital Programme Manager)	Jake Thrush (Associate Policy Adviser)	William Bloss (WM-Air Lead), Joe Acton (WM-Air Impact Fellow) and Catherine Muller (Project Manager)	Birmingham: Mark Wolstencroft (Operations Manager Environmental Protection), Paul Burns (Environmental Protection Officer) and Peter Mackintosh (Air Quality Projects Officer)  Coventry: Neil Chaplin (Principal Environmental Protection Officer) and Steve Dewar (Environmental Health Officer) Dudley: Ruth Burgin (Pollution Control Officer) and Ian Grove (Principal Environmental Health Officer)  Sandwell: Elizabeth Stephens (Senior Environmental Health Officer) and Sophie Morris (Public Health Specialist- Air Quality and Climate Change)  Solihull: Nick Laws (Senior Public Health Specialist) and Amanda Clover (Senior Development Officer)  Walsall: John Grant (Environmental Protection Manager) and Curtis Dean (Environmental Protection)  Wolverhampton: Shaun Walker (Service Lead – Environmental Crime)	Air Quality: Bethan Tuckett- Jones (Head of Profession for Air Quality), Joanna Rochfort (Air Quality Team Lead), Peter Walsh (Technical Director), Andy Talbot (Associate Director), Sioni Hole (Principal Consultant) and Lee Shelton (Principal Consultant) Behaviour Change: James Knoll- Pollard (Behavioural Design Lead) Planning: Michael Wood (Technical Director) Ecology: Joe Franklin (Associate Director), Vaughn Lewis (Consultant)
Framework working group	✓	✓	<b>✓</b>	<b>√</b>	
Option Pre- Screen	✓				
Optioneering and Advisory	<b>✓</b>	<b>~</b>	<b>/</b>	✓	✓
RAG	✓	<b>✓</b>			
MCDA	✓	✓	<b>✓</b>	✓ (Represented by Sophie Morris)	✓ (Represented by Andy Talbot)
Option Preferences	✓				

Table C.2 - Additional Contributors and Consultees (to date)

Organisation	Members	
WMCA	Katie Jepson (Environment Behaviour Change Project Officer), Ed Cox (Executive Director - Strategy, Integration and Net Zero) Richard Rees (Senior	
	Programme Manager – Environment), Tatum Matharu (Strategic Lead for Health Inequalities)	
WMCA	Transport Support Group (TSG - Heads of Service of the local authority transport departments and TfWM policy officers), Strategic Transport Officers	
Panels/Groups	Group (STOG - Directors of Transport Departments and TfWM Policy, Strategy and Innovation Department Director) and Transport Delivery Committee	
	(TDC) Air Quality, Congestion and Environmental Sustainability Member Engagement Group, West Midlands Environmental Protection Group (WM-EPG)	
TfWM	David Harris (Transport Strategy and Place Manager), Alex Greatholder (Principal Policy and Strategy Officer), Liam Edge (Transport Data Researcher),	
	Claire Williams (Head of Cycling and Walking), Mitchell Robinson (Cycling and Walking Development Officer), Stuart Lester (Head of Transport Data),	
	Helen Osborn (Travel Behaviour Specialist) and Gill Hunt (Travel Behaviour Specialist)	
WM-Air at the	Suzanne Bartington (WM-Air Health Effects Strand Lead) and Jian Zhong (WM-Air Model Development).	
University of		
Birmingham		
Constituent	Birmingham: Maria Dunn (Head of Development Policy), Sarah Scannell (Planning Assistant Director), Uyen-Phan Han (Planning Policy Manager), Chris	
Local Authorities	Baggot (Public Health Service Lead) and Claire Humphries (Senior Public Health Officer)	
<ul><li>Non air quality</li></ul>	Coventry: Alicia Phillips (Programme Manager for Inequalities in Built Environment), Emily Stewart (Programme Officer for Inequalities in Built	
officers	Environment) and Angelia Baker (Consultant in Public Health and Inequalities)	
	Dudley: Joanne Todd (Development Manager)	
	Solihull: Mark Andrews (Head of Planning, Design and Engagement Services)	
	Wolverhampton: Perminder Balu (Head of Green Cities and Circular Economy)	

## We acknowledge and thank the attendees of the Framework consultation workshop. The full list of attendees on the day is as follows:

Maddy Dawe (Asthma + Lung UK), Maria Dunn (Birmingham City Council), Claire Humphries (Birmingham City Council), Peter Mackintosh (Birmingham City Council), Stephen Arnold (Birmingham City Council), Ian Braddock (Birmingham City Council), Waseem Zaffar (Clean Air Justice Network), Emily Stewart (Coventry City Council), Ruth Burgin (Dudley MBC), Ian Grove (Dudley MBC), Christopher King (Dudley MBC), Gordon Allison (DustScanAQ on behalf of South Coast Science), Chris Taylor (EarthSense Systems Limited), David Green (EarthSense Systems Limited), Greg Lewis (EarthSense Systems Limited), Kirsten de Vos (Mums for Lungs), Charlotte Harris (NHS England), Sophie Morris (Sandwell Council), Lucy Bastin (School of Computer Science, Aston University), Nick Laws (Solihull MBC), Amanda Clover (Solihull MBC), Tim Egan (Sustrans), David Clasby (Sustrans), Ninette Harris (The Dudley Group NHS Foundation Trust), David Harris (Transport for West Midlands), Jake Thrush (Transport for West Midlands), Catherine Muller (University of Birmingham), Joe Acton (University of Birmingham), William Bloss (University of Birmingham), Zongbo Shi (University of Birmingham), Sue Jowett (University of Birmingham), James Hall (University of Birmingham), Damilola Agbato (Walsall MBC), Pat Fleming (Walsall MBC), Matthew Griffin (West Midlands Combined Authority), Bethany Haskins-Vaheesan (West Midlands Combined Authority), Jordan Gerrard (West Midlands Combined Authority), Nathan Morrison (West Midlands Combined Authority), Ritz Nagar (West Midlands Combined Authority), Alex Jones (West Midlands Combined Authority), Liz Hopkins (West Midlands Fire Service), John Newson (West Midlands Friends of the Earth), Joanna Rochfort (WSP)